







# **MAGNITOGORSK IRON & STEEL WORKS**

**Q1 2011 IFRS Financial Statements Presentation** 

## **MMK Group Q1 2011 Highlights**



#### Q1 2011 Financials

- ✓ Revenue **USD 2,216 mln 15%** growth to Q4 2010
- ✓ Operating profit USD 155 mln 45% growth to Q4 2010
- ✓ EBITDA **USD 403 mln** on level with Q4 2010
- ✓ EBITDA margin 18,2%

## **Q1 2011 Key Operational Figures**

- ✓ Finished steel output 2,707 th. tonnes 8% growth to Q4 2010.
- ✓ High value added (HVA) products output 1,080 th. tonnes
- ✓ Share of HVA products in sales 39%
- ✓ Share of domestic sales in revenue 76%.

## **Key Contribution Factors**



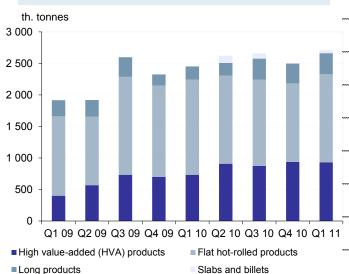
- Largest domestic player with strong direct exposure to growing sectors of Russian economy
- Import substitution strategy with focus on niche HVA products
- Target investments into high-quality assets and high-margin projects
- Growing integration into raw materials and increasing use of captive iron ore and coal sources
- Strict cost control retaining competitiveness through low cost position and reduction of consumption ratios
- Strong balance to secure further growth

# **Growth Output Driven by HVA Products**



- Finished products output in Q1 2011 rose by 8% q-on-q and amounted to 2.7 mln tonnes
- Main growth drivers are mill 5000 thick plates, h/r steel and long products
- Q1 2011 HVA products share output amounted to 1,080 th. tonnes, which is on level with Q4 2010

## Finished products sales



MMK key operational indicators					
	Q1 11	Q4 10	+/-		
Cast iron	2 471	2 363	4,6%		
Crude steel incl.	3 092	2 765	11,8%		
EAF steel	641	57	x11,2		
BOF steel	2 451	2 708	-9,5%		
Finished products output incl.	2 707	2 508	7,9%		
Slabs and billets	45	11	-		
Long products	335	315	6,2%		
Flat hot-rolled products	1 396	1 246	12,0%		
High value-added (HVA) products	931	936	-0,5%		
Thick plate (Plate Mill 5000)	307	294	4%		
Flat cold-rolled products	272	284	-4,2%		
Downstream products*	352	358	-1,7%		
MMK-Metiz finished products	123	120	2,0%		
MMK-Atakas finished products	28	45	-37,8%		
Belon coking coal concentrate	766	842	-9,1%		

<sup>\* -</sup> galvanized steel products, colour-coated steel products, formed section, band, tin plate, etc.

## **Strong Exposure to Price Premium Domestic Market**

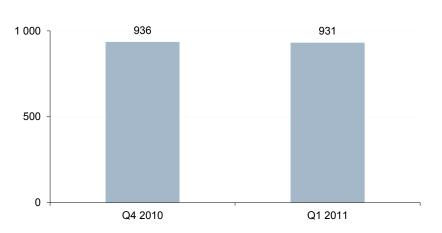


- While retaining presence in key export markets, MMK continues to supply end-customers in Russian and theCIS
- Share of domestic sales was 70%, providing 76% of total revenue
- HVA products satisfy domestic market demand
- Domestic market continues to offer price premium
- Q1 2011 average steel products price per tonne on domestic market was USD 828, on export markets: USD 601

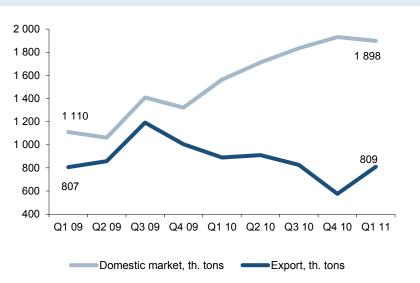
#### Domestic market price premium, USD



## **HVA** products output growth, th. tonnes



## Sales by market, th. tonnes



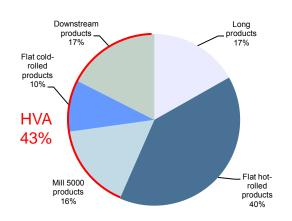
## **Domestic Sales Structure**



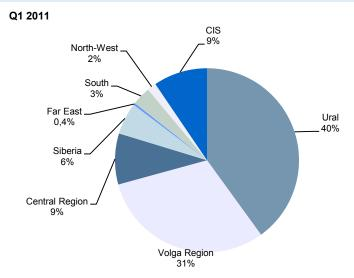
- Q1 2011 domestic shipments amounted to 1,898 th. tonnes
- HVA products account for 43% of domestic shipments
- Shipments to the highest metal-consuming regions the Urals and Volga Region - accounted for 71% of sales
- MMK's largest clients remain pipe-makers, car manufactures and heavy machinery companies

## **Domestic sales of finished products**

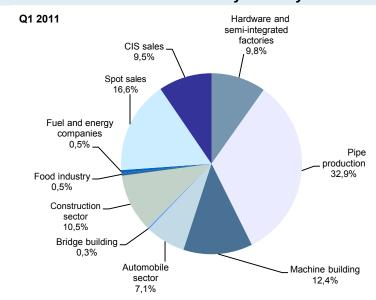
#### Q1 2011



## Domestic sales by region



#### Domestic sales by industry



## **Presence on Key Export Markets**

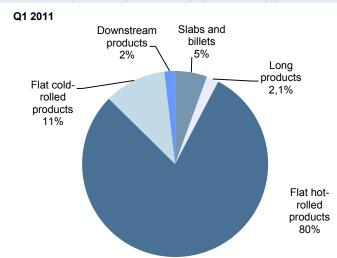


- Q1 2011 MMK export shipments increased by 40% q-oq and amounted to 809 th. tonnes
- HR steel continues to prevail in the exports structure, accounting for 80% of MMK exports
- Middle East and Europe remain the largest export markets of MMK
- Exports account for 30% of overall shipments in Q1 2011
- Exports accounted for 24% in Q1 2011 revenues

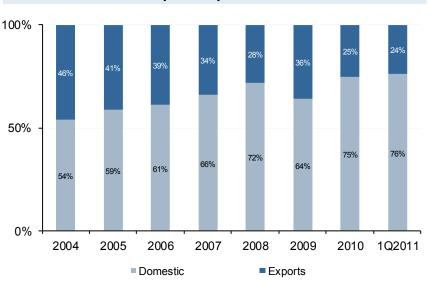
# Q1 2011 Africa Africa 1,1% Asia and Far East 4% Middle and Latin America 1,1% Asia and Far East 4% Middle East

64%

## **Export shipments by product type**



#### Share of export shipments in revenue



## **Key P&L Statement Figures**



- ✓ MMK Group Q1 2011 revenue equalled USD 2,216 mln 14% higher q-on-q
- ✓ Q1 2011 operating profit grew at faster pace and totalled USD 155 mln up 45% q-on-q
- ✓ MMK Group Q1 2011 EBITDA was on level with Q4 2010 and equalled USD 403 mln
- √ Q1 2011 EBITDA margin 18.2%
- ✓ Profit for the period in Q1 2011 has more than tripled q-on-q to USD 134 mln

## MMK Group Q1 2011 Financial Highlights

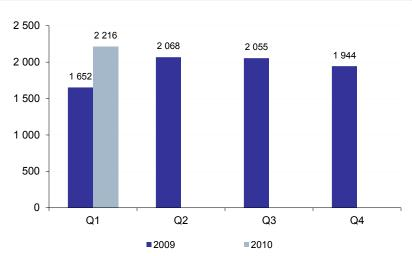


- Revenue growth of 14% q-on-q in Q1 2011 was driven by an 8% increase in output at the beginning of 2011 and 14% growth in average prices
- MMK Q1 2011 operating profit increased by 45% q-on-q
- MMK Group Q1 2011 EBITDA remained on the same level as Q4 2010 and was 8% higher compared to Q1 2010
- MMK Q1 2011 profit for the period more than tripled qon-q

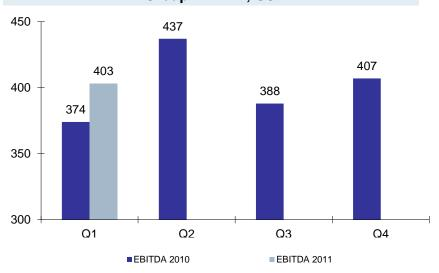
## MMK Group financial highlights, USD mln

		Q1 11	Q4 10	+/-	%
Revenue			1 944	272	14%
Operating profit		155	107	48	45%
EBITDA		403	407	-4	-1%
EBITD	J	18%	21%		
Profit for the period		134	42	92	219%

## MMK Group revenue, USD mln



#### MMK Group EBITDA, USD mln

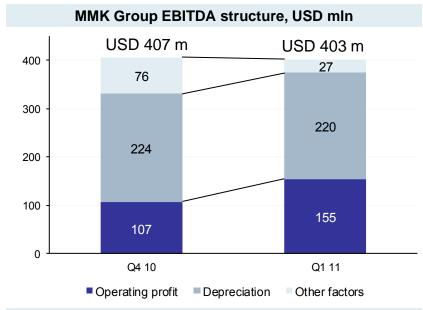


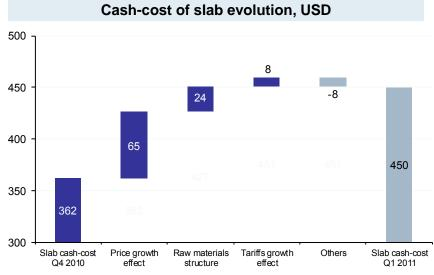
## **MMK Key Performance Indicators Analysis**



- Q1 2011 revenue increased by USD 272 mln q-on-q due to higher average prices and output volumes during the beginning of the year on growing export demand as well as stable domestic demand, despite the seasonal factors
- High demand from domestic and export markets pushed the average price up from USD 664 per tonne in Q4 2010 to USD 760 in Q1 2011
- Q1 2011 cash-cost of slab increased due to growing raw materials prices and higher tariffs of natural monopolies

#### Q4 2010 revenue analysis, USD mln 2 300 -38 2 200 151 -56 2 100 214 2 2 1 6 2 000 1 900 1800 Q4 2011 Price growth Products Other Q1 2011 Volumes growth effect companies Revenue structure Revenue





## **Strong Balance to Secure Further Growth**

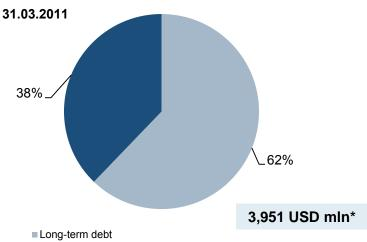


- MMK total assets stood at USD 18,082 mln as of March 31, 2011 8.0% growth to December 31, 2010
- Property, Plant & Equipment increased by 8.4% during Q1 2011 and amounted to USD 13,249 mln at the end of the period
- The balance sheet remains characteristically stable: equity accounted for 61% of total assets at the end of Q1 2011
- MMK has one of the lowest levels of debt among Russian peers. By the end of Q1 2011 total debt equalled to USD 3,951 mln
- Highly liquid assets stood at USD 1,650 mln

# **MMK Financial Strength**



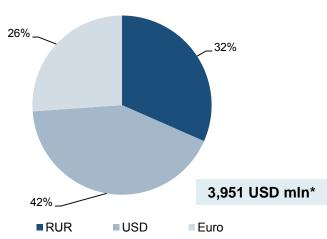




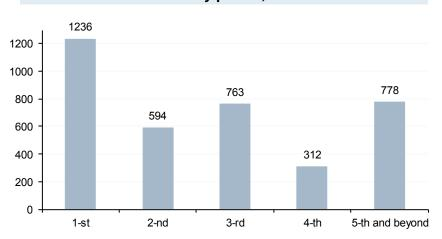
■ Short-term debt and current portion of long-term debt

#### **Debt structure by currency**

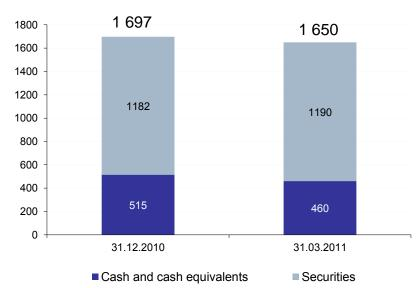
31.03.2011



Debt maturity profile, USD mln



## MMK Group liquid assets, USD mln

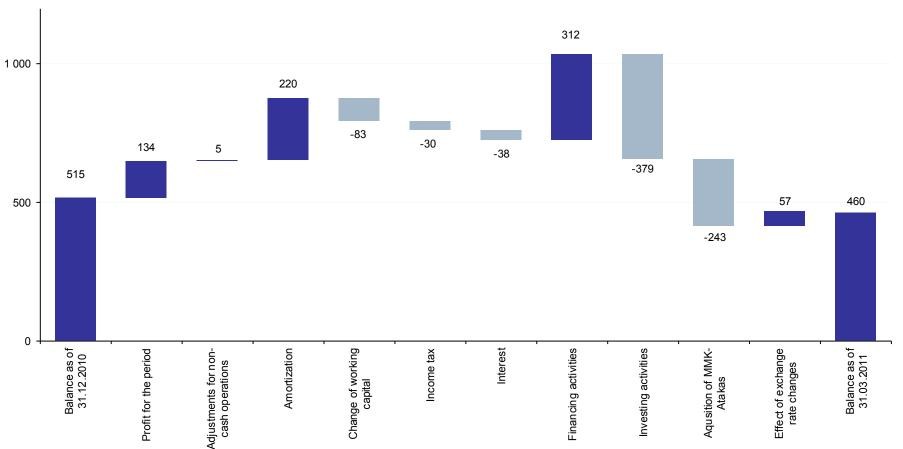


<sup>\*</sup> Lease incl.

## MMK Cash Flow, USD mln



- The peak period of investments passed in 2010, and capex in Q1 2011 amounted to USD 381 mln,
   30% lower than USD 543 mln in Q4 2010
- Investment activities are financed with long-term borrowings
- MMK demonstrates efficient working capital management



## **Outlook**



- In Q2 2011 MMK operated at 80-85% capacity utilization rate
- We expect positive momentum to recover in H2 2011 with respect to both demand and steel prices
- Overall Russian steel consumption is expected to grow by 10% in 2011, mostly driven by pipe-makers and machinery builders and to some extent by the construction sector
- Steel products output for MMK Group is expected to grow by 10-15% in 2011

## **Future Growth Factors**



- Key beneficiary of steel market recovery
- Growing volumes and share of HVA products to secure sustainably high efficiency
- Focus on specialty steel products to replace imports in Russia and to enjoy domestic market price premium
- Access to lucrative Turkish flat steel market with high-quality steel products
- Direct exposure to growing industry sectors in the domestic market pipebuilding, automotive and heavy machinery industries
- Strong balance sheet to secure further growth
- Plans for further strengthening in commodities



# **APPENDICES**

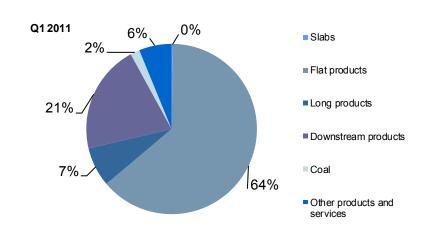
# **MMK Group Revenue Breakdown**



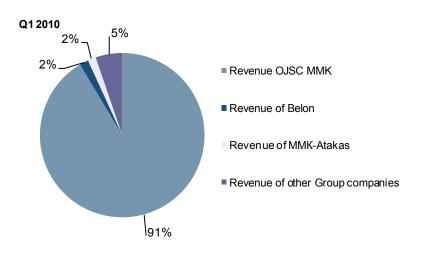
## Revenue by type of products, USD mln

•	Q1 2011	Q4 2010	+/-	%
Slabs	6	4	2	50%
Flat products	1 409	1 219	190	16%
Long products	166	159	7	4%
Downstream products	459	398	61	15%
Coal	39	54	-15	2070
Other products and services	137	110	27	25%
Total revenue	2 216	1 944	272	14%

## Revenue by type of products



## **MMK Group Revenue**



## MMK Group Revenue, USD mln

	Q1 2011	Q4 2010	+/-	%
Revenue OJSC MMK	2 026	1 768	258	14,6%
Revenue of Belon	38	45	-7	-16,4%
Revenue of MMK-Atakas	35	34	1	2,8%
Revenue of other Group companies	117	96	20	21,3%
Total revenue	2 216	1 944	272	14,0%

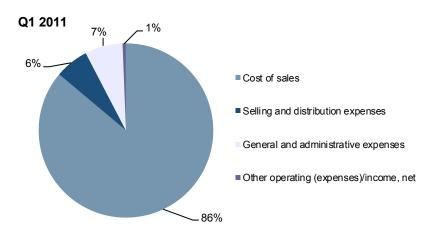
# **MMK Group Operating Costs and Cost of Sales Structure**



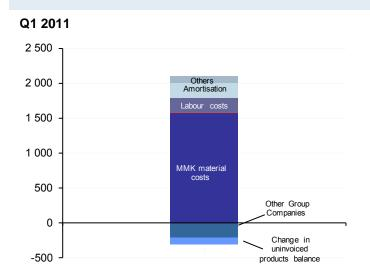
## MMK Group operational costs, USD mln

	Q1 11	Q4 10	+/-	%
Cost of sales	1 775	1 592		
Selling and distribution expenses	129	116	13	11%
General and administrative expenses	144	135	9	7%
Other operating (expenses)/income, net	13	-6	19	
Total operating costs	2 061	1 837	224	12%

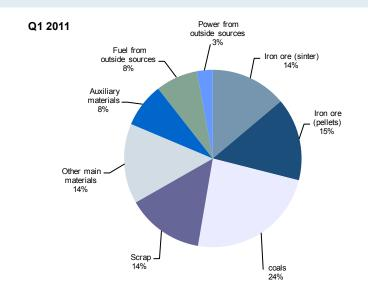
## **MMK Group operational costs**



#### **Cost of sales structure**



#### **MMK** material costs structure



## **Events and Projects Update**



#### MMK

- Intercos-IV, part of the MMK Group, began working on the 1st phase of the 2nd stage of the MMK-Intercos service center and stamped components plant in St. Petersburg (11.04.2011)
- MMK Group announced operational trading update for Q1 2011 (20.04.2011)
- Chelpipe (ChTPZ) and MMK are creating their joint rolling stock to ensure timely deliveries of steel plate from MMK's Mill 5000 to ChTPZ's Vysota 239 production unit (26.04.2011)
- Fitch Ratings upgraded MMK credit ratings. Long-term IDR rating was upgraded to 'BB+' from 'BB' with stable outlook; national long-term rating was upgraded to 'AA (rus)' from 'AA- (rus)' with stable outlook (19.05.2011)
- The Annual General Shareholder Meeting of MMK was held in Magnitogorsk (20.05.2011)
- MMK' hot-rolled galvanized steel accepted by Renault
- MMK reported that the company has won an auction held on 21 of June 2011 where the bidders contended for the right to
  explore and extract iron ore deposits of Kulmyakovsky field in Chelyabinsk region. As a result, MMK obtained the right to
  work at the site for 25 years (21.06.2011)

#### Mill 2000

 MMK carried out the tests on the first stage of its Mill 2000 (complex for the production of cold rolled steel including continuous pickling line connected with tandem mill) (02.06.2011)

#### **MMK-Atakas**

 MMK-Atakas produced first 3,000 tons of hot-rolled plate at the plant in Iskenderun. MMK-Atakas launched color coating line in Istanbul (19.05.2011)

## **Disclaimer**



- •THIS PRESENTATION IS FOR INFORMATION ONLY.
- •THIS PRESENTATION IS FOR DISTRIBUTION IN UK ONLY AMONG THE PEOPLE HAVING PROFESSIONAL SKILL IN THE ISSUES RELATED TO INVESTMENTS WITHIN THE MEANING OF ARTICLE 19(5) OF DIRECTIVE ON FINANCIAL ADVERTISEMENT APPROVED IN 2005 ON THE BASIS OF LAW ON FINANCIAL SERVICES AND MARKETS 2000, OR THOSE PEOPLE, AMONG WHICH IT MAY BE LAWFULLY DISTRIBUTED. THIS INFORMATION IS CONFIDENTIAL AND PROVIDED TO YOU EXCLUSIVELY FOR YOUR REFERENCE. BY ACCEPTANCE OF THIS INFORMATION THE RECIPIENT HEREOF CONFIRMS THAT HE OR SHE IS A SPECIALIST IN THE SPHERE OF INVESTMENTS WITHIN THE MEANING OF ARTICLE 19(5) OF DIRECTIVE ON FINANCIAL ADVERTISEMENT APPROVED IN 2005 ON THE BASIS OF LAW ON FINANCIAL SERVICES AND MARKETS 2000, ACTING IN HIS OR HER NATURE.
- •THIS PRESENTATION DOES NOT CONSTITUTE AN OFFER OR A PART THEREOF, OR INVITATION TO SELL OR TO ISSUE, OR TO SUBSCRIBE FOR OR OTHERWISE PURCHASE ANY SHARES IN THE COMPANY OR ANY OTHER SECURITIES AND NOTHING CONTAINED HEREIN SHALL FORM THE BASIS OF ANY CONTRACT OR COMMITMENT WHATSOEVER.
- •THE INFORMATION CONTAINED HEREIN IS SUBJECT TO VERIFICATION, COMPLETION AND MAY BE SIGNIFICANTLY CHANGED. NONE OF THE PERSONS IS LIABLE TO UPDATE OR MAINTAIN TOPICALITY OF THE INFORMATION CONTAINED HEREIN, AND THIS INFORMATION AND OPINIONS REFLECTED THEREIN COULD BE CHANGED WITHOUT ANY NOTIFICATION THEREABOUT.
- •THIS PRESENTATION SHOULD REMAIN CONFIDENTIAL UNTIL THE REPORT IS PUBLISHED. SOME INFORMATION CONTAINED HEREIN IS STILL A DRAFT INFORMATION AND WAS NOT LEGALLY CONFIRMED AND WILL BE FINALY DETERMINED ONLY AT THE MOMENT OF FILING THE APPLICATION FOR FINAL ACCEPTANCE FOR TRADING AT THE STOCK EXCHANGE.
- \*THIS INFORMATION DOES NOT CONSTITUTE AN OFFER OF THE SECURITIES TO BE SOLD IN RUSSIA, THE UNITED STATES OR ANY OTHER JURISDICTION. THE SECURITIES HAVE NOT BEEN AND WILL NOT BE REGISTERED UNDER THE US SECURITIES ACT OF 1933,AS AMENDED, AND MAY NOT BE OFFERED OR SOLD INTO THE UNITED STATES EXCEPT IN A TRANSACTION REGISTERED UNDER SUCH ACT, OR NOT REQUIRED TO BE REGISTERED THERE UNDER, OR PURSUANT TO AND EXEMPTION FROM REGISTRATION REQUIREMENTS THEREOF. NO OFFERING OF SECURITIES IS BEING MADE INTO THE UNITED STATES. NO SECURITIES WILL BE REGISTERED UNDER THE APPLICABLE SECURITIES ACT OF ANY STATE OR TERRITORIAL ENTITY OF CANADA AND JAPAN. THIS PRESENTATION IS NOT SUBJECT TO MAILING, TRANSFERRING OR OTHER TYPE OF DISTRIBUTION IN THE UNITED STATES OF AMERICA, CANADA, AUSTRALIA AND JAPAN, OR TO THE TERRITORY OF THE SPECIFIED COUNTRIES TO THE NAME OF ANY ANALYST IN THE SPHERE OF SECURITIES OR OTHER PERSON IN ANY OF THE SPECIFIED JURISDICTIONS. YOU AGREE TO AVOID FROM DISTRIBUTION OF ANY REPORT RESULTING FROM THE SURVEY OR SIMILAR DOCUMENTS ON THE TERRITORY OF THE UNITED STATES OF AMERICA, CANADA, AUSTRALIA AND JAPAN, SAVE AS IN ACCORDANCE WITH THE FEDERAL LAWS OF THE UNITED STATES ON SECURITIES INCLUDING SECURITIES ACT, AS WELL AS THE APPLICABLE LAWS OF CANADA, AUSTRALIA AND JAPAN, ACCORDINGLY.
- •THIS PRESENTATION INCLUDES THE STATEMENTS RELATED TO THE FUTURE, WHICH REPRODUCE THE INTENTIONS, OPINIONS AND CURRENT EXPECTATIONS OF THE COMPANY. THE STATEMENTS FOR THE FUTURE INCLUDE ANYTHING, WHICH IS NOT A FACT OCCURED. THE COMPANY TRIED TO HIGHLIGHT SUCH STATEMENTS RELATED TO THE FUTURE BY MEANS OF THE WORDS, SUCH AS "MAY", "WILL", "SHOULD", "EXPECT", "INTEND", "EVALUATE", "ASSUME", "PLAN", "TO HAVE AN OPINION", "TRY", "FORECAST", "CONTINUE" AND SIMILAR WORDS OR THEIR NEGATIVE FORMS. SUCH STATEMENTS HAD BEEN DONE BASING ON THE ASSUMPTIONS AND ASSESSMENTS, WHICH MAY OCCUR FAULTY, THOUGH THE COMPANY CONSIDERS THEM REASONABLE AT THE CURRENT MOMENT.
- •SUCH STATEMENTS RELATED TO THE FUTURE ARE LINKED TO THE RISKS, UNCERTAINTIES AND ASSUMPTIONS, AS WELL AS TO OTHER FACTORS, WHICH MAY LEAD TO THE EVENT THAT ACTUAL RESULTS OF THE COMPANY'S ACTIVITY AND ACTIVITY OF THE MARKETS, ON WHICH IT OPERATES OR INTENDS TO OPERATE IN, THEIR FINANCIAL STATUS, LIQUIDITY, CHARACTERISTICS, PROSPECTS AND ABILITIES COUILD MATERIALLY DIFFER FROM THOSE, WHICH ARE EXPRESSED WITH THE HELP OF SUCH STATEMENTS RELATED TO THE FUTURE. THE IMPORTANT FACTORS, WHICH MAY RESULT IN SUCH DIFFERENCES, INCLUDE, INTER ALIA, CHANGING BUSINESS CONDITIONS AND OTHER MARKET CONDITIONS, COMMON ECONOMIC CONDITIONS IN RUSSIA, EU COUNTRIES, THE UNITED STATES OF AMERICA OR ANYWHERE ELSE, AS WELL AS THE ABILITY OF THE COMPANY TO MEET THE TRENDS IN THE INDUSTRY. THE MATERIAL DIFFERENCE OF THE ACTUAL RESULTS, FEATURES AND ACHIEVEMENTS MAY BE THE RESULT OF ADDITIONAL FACTORS. THE COMPANY AND ALL ITS DIRECTORS, OFFICERS, EMPLOYEES AND ADVISORS HEREWITH STATE THAT THEY ARE NOT OBLIGED TO ISSUE ANY UPDATE OF OR REVISE ANY STATEMENTS RELATED TO THE FUTURE CONTAINED HEREIN, OR DISCLOSE ANY CHANGES IN THE FORECASTS OF THE COMPANY OR EVENTS, CONDITIONS AND CIRCUMSTANCES, WHICH SUCH STATEMENTS RELATED TO THE FUTURE ARE BASED ON, SAVE AS IN THE CASES PROVIDED FOR BY THE APPLICABLE LAWS.
- •RECEIPT OF ANY COPY OF THIS INFORMATION TESTIFIES THE ACCEPTANCE OF THE ABOVE LIMITATIONS.