FIRST QUARTER 2005



NOTABLE EVENTS

JANUARY

• On January 14, 2005 JSC "Lenenergo" held a seminar for Finnish investment analysts and representatives of investment funds at the company's St.Petersburg headquarters. The event was scheduled to be a part of two days Helsinki and St.Petersburg seminar "Invest in Russian growth". The agenda of the Lenenergo meeting which was attended by 20 leading businessmen covered IR issues related to growth and restructuring of Russian power market with a special insight to the North-West region.

FEBRUARY

• On February 3, 2005 General Director of JSC "Lenenergo" Andrey Likhachev took part in the conference held by "Interfax North-West" where the preliminary results of financial activity of JSC "Lenenergo" for 2004 were reported.

The official opening of substation №542 was held on 8 February 2005 in Saint-Petersburg. This is one of the most important investment projects of the company for the recent years. The new substation was designed for increasing the electricity deliveries, ensuring the connection of new electricity consumers and expanding the existing power capacities.

The meeting of the Board of directors was held on 17 February 2005. The members of the Board discussed the matters of key operational and financial results and considered company's business plan for 2005.

MARCH

• Annual report of JSC Lenenergo for 2003 was awared the first prize in the nomination "The best idea and design" at the international conference "Power industry of Russia -2005" held in Moscow on 9 March 2005

The meeting of the Board of directors held on 16 March 2005 approved the participation of JSC Lenenergo in Open Joint-Stock Company "Territorial Generating Company-1" and the conclusion of the foundation of OJSC "TGC-1" between JSC Lenenergo, JSC Kolenergo and JSC Karelenergogeneration"

The first meeting of the founders of the new interregional generating company - JSC "TGC-1" was held on 17 March 2005

The governmental registration of JSC "Territorial Generating Company №1" was made on 30 March 2005 in the district inspection of Federal tax service of Russia of Saint-Petersburg.

KEY FIGURES

Operational figures

Installed capacity, MW
Electricity production, mln. kWh
Purchased electricity, mln.kWh
Electricity useful output, mln. kWh
Heat useful output, '000 Gcal
Number of employees

Financial results (RAS)

Net sales, RUR mln. Operating profit, RUR mln. Net profit/loss, RUR mln.

1Q 2005
3,226
4,477
4,547
6,969
9,004
12,359

1Q 2004		
3,244 4,326 4,637 6,882 8,632 14,359		

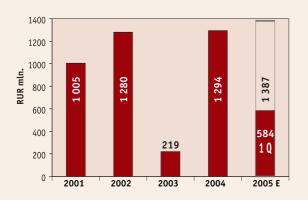
(0.5) 3.5
(1.9)
1.3 4.3
(13.9)

Change,%

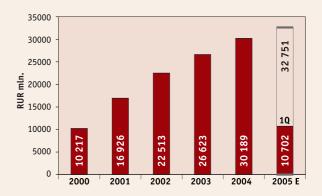
10,702	
1,303	
584	

9,104
1,001
254

Profit/loss



Sales







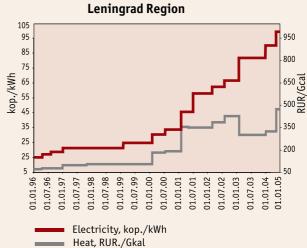
Tariff changes

St. Petersburg 105 95 450 85 400 75 350 300 Je kop./kWh 65 55 250 X 45 200 35 150 25 100 15 50 01.01.98 01.07.99 01.01.00 01.01.02 01.07.02 01.01.03 01.07.03 01.01.04 01.01.05 01.01.97 01.07.97 01.01.01 01.07.01 Electricity, kop./kWh Heat, RUR./Gkal

Average current tariffs (St. Petersburg):

Electricity 102.3 kop./kW·h 374.5 RUR/GCal

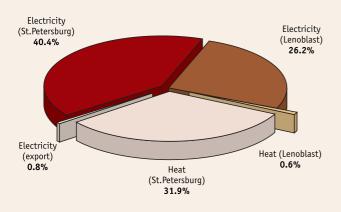
Tariff changes



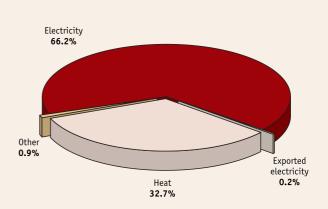
Average current tariffs (Leningrad Region): Electricity 100.9 kop./kW·h

Heat 492.3 RUR/GCal

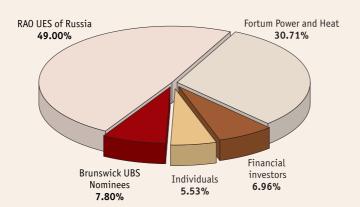
Sales



Cost of Sales



Shareholder structure





BALANCE SHEET

	December 31, 2004	March 31, 2005
ASSETS		
NON-CURRENT ASSETS		
Intangible assets	946	900
Fixed assets, incl.:	35,315,742	35,450,911
Land Buildings, plants and machinery	20,877 35,086,671	20,877 35,216,617
Other	208,194	213,417
Investments in non-current assets	6,230,615	6,461,952
Long-term financial investments, incl.:	825,545	825,537
Subsidiaries Affiliates	244,476 28,074	244,468 28,074
Other companies	506,122	506,122
Long-term loans	45,273	45,273
Other long-term financial investments	1,600	1,600
Deferred tax assets	117,584	121,636
TOTAL non-current assets	42,490,432	42,860,936
CURRENT ASSETS		
Inventories	1,586,266	1,436,083
VAT Long-term accounts receivable	1,345,925 6,725	1,329,131 8,101
Short-term accounts receivable, incl:	7,935,900	8,868,308
Customers	4,902,495	6,491,336
Notes receivable	-	-
Receivable from subsidiaries and affiliates	4 (00 452	4 000 777
Prepayments Other	1,492,153 1,541,252	1,220,777 1,156,195
Short-term financial assets	60,122	12,359
Cash abd cash equivalents	1,072,181	836,242
Total current assets	12,007,119	12,490,224
TOTAL ASSETS	54,497,551	55,351,160
EQUITY AND LIABILITIES		
SHAREHOLDERS' EQUITY		
	897,363	897,363
SHAREHOLDERS' EQUITY Authorised share capital Additional capital	897,363 38,880,753	897,363 38,854,878
Authorised share capital Additional capital Reserve capital		·
Authorised share capital Additional capital Reserve capital Social fund	38,880,753 125,230 -	38,854,878 125,230 -
Authorised share capital Additional capital Reserve capital Social fund Retained earnings of prior period	38,880,753 125,230 - 1,314,937	38,854,878 125,230 - 1,340,790
Authorised share capital Additional capital Reserve capital Social fund	38,880,753 125,230 -	38,854,878 125,230 -
Authorised share capital Additional capital Reserve capital Social fund Retained earnings of prior period Losses of prio periods	38,880,753 125,230 - 1,314,937 (525,958) -	38,854,878 125,230 - 1,340,790 (525,958) 583,916
Authorised share capital Additional capital Reserve capital Social fund Retained earnings of prior period Losses of prio periods Profit/Loss of the accounting period	38,880,753 125,230 - 1,314,937	38,854,878 125,230 - 1,340,790 (525,958)
Authorised share capital Additional capital Reserve capital Social fund Retained earnings of prior period Losses of prio periods Profit/Loss of the accounting period TOTAL Shareholders' equity LONG-TERM DEBT	38,880,753 125,230 - 1,314,937 (525,958) - 40,692,325	38,854,878 125,230 - 1,340,790 (525,958) 583,916 41,276,219
Authorised share capital Additional capital Reserve capital Social fund Retained earnings of prior period Losses of prio periods Profit/Loss of the accounting period TOTAL Shareholders' equity LONG-TERM DEBT CURRENT LIABILITIES	38,880,753 125,230 - 1,314,937 (525,958) - 40,692,325 5,261,247	38,854,878 125,230 - 1,340,790 (525,958) 583,916 41,276,219 5,289,280
Authorised share capital Additional capital Reserve capital Social fund Retained earnings of prior period Losses of prio periods Profit/Loss of the accounting period TOTAL Shareholders' equity LONG-TERM DEBT CURRENT LIABILITIES Loans and credits, incl:	38,880,753 125,230 - 1,314,937 (525,958) - 40,692,325 5,261,247	38,854,878 125,230 - 1,340,790 (525,958) 583,916 41,276,219 5,289,280
Authorised share capital Additional capital Reserve capital Social fund Retained earnings of prior period Losses of prio periods Profit/Loss of the accounting period TOTAL Shareholders' equity LONG-TERM DEBT CURRENT LIABILITIES	38,880,753 125,230 - 1,314,937 (525,958) - 40,692,325 5,261,247 1,764,735 1,696,481	38,854,878 125,230 - 1,340,790 (525,958) 583,916 41,276,219 5,289,280 1,543,216 1,404,639
Authorised share capital Additional capital Reserve capital Social fund Retained earnings of prior period Losses of prio periods Profit/Loss of the accounting period TOTAL Shareholders' equity LONG-TERM DEBT CURRENT LIABILITIES Loans and credits, incl: Bank credits	38,880,753 125,230 - 1,314,937 (525,958) - 40,692,325 5,261,247	38,854,878 125,230 - 1,340,790 (525,958) 583,916 41,276,219 5,289,280
Authorised share capital Additional capital Reserve capital Social fund Retained earnings of prior period Losses of prio periods Profit/Loss of the accounting period TOTAL Shareholders' equity LONG-TERM DEBT CURRENT LIABILITIES Loans and credits, incl: Bank credits Loans Accounts payable, incl.: Suppliers	38,880,753 125,230 - 1,314,937 (525,958) - 40,692,325 5,261,247 1,764,735 1,696,481 68,254 6,290,967 2,262,840	38,854,878 125,230 - 1,340,790 (525,958) 583,916 41,276,219 5,289,280 1,543,216 1,404,639 138,577 6,482,738 2,154,560
Authorised share capital Additional capital Reserve capital Social fund Retained earnings of prior period Losses of prio periods Profit/Loss of the accounting period TOTAL Shareholders' equity LONG-TERM DEBT CURRENT LIABILITIES Loans and credits, incl: Bank credits Loans Accounts payable, incl.: Suppliers Notes payable	38,880,753 125,230 - 1,314,937 (525,958) - 40,692,325 5,261,247 1,764,735 1,696,481 68,254 6,290,967 2,262,840 23	38,854,878 125,230
Authorised share capital Additional capital Reserve capital Social fund Retained earnings of prior period Losses of prio periods Profit/Loss of the accounting period TOTAL Shareholders' equity LONG-TERM DEBT CURRENT LIABILITIES Loans and credits, incl: Bank credits Loans Accounts payable, incl.: Suppliers Notes payable Accrued payroll	38,880,753 125,230 - 1,314,937 (525,958) - 40,692,325 5,261,247 1,764,735 1,696,481 68,254 6,290,967 2,262,840 23 47,057	38,854,878 125,230
Authorised share capital Additional capital Reserve capital Social fund Retained earnings of prior period Losses of prio periods Profit/Loss of the accounting period TOTAL Shareholders' equity LONG-TERM DEBT CURRENT LIABILITIES Loans and credits, incl: Bank credits Loans Accounts payable, incl.: Suppliers Notes payable	38,880,753 125,230 - 1,314,937 (525,958) - 40,692,325 5,261,247 1,764,735 1,696,481 68,254 6,290,967 2,262,840 23	38,854,878 125,230
Authorised share capital Additional capital Reserve capital Social fund Retained earnings of prior period Losses of prio periods Profit/Loss of the accounting period TOTAL Shareholders' equity LONG-TERM DEBT CURRENT LIABILITIES Loans and credits, incl: Bank credits Loans Accounts payable, incl.: Suppliers Notes payable Accrued payroll Social funds Budget Prepayments received	38,880,753 125,230 - 1,314,937 (525,958) - 40,692,325 5,261,247 1,764,735 1,696,481 68,254 6,290,967 2,262,840 23 47,057 52,075 247,253 2,943,976	38,854,878 125,230
Authorised share capital Additional capital Reserve capital Social fund Retained earnings of prior period Losses of prio periods Profit/Loss of the accounting period TOTAL Shareholders' equity LONG-TERM DEBT CURRENT LIABILITIES Loans and credits, incl: Bank credits Loans Accounts payable, incl.: Suppliers Notes payable Accrued payroll Social funds Budget Prepayments received Other accounts payable	38,880,753 125,230 - 1,314,937 (525,958) - 40,692,325 5,261,247 1,764,735 1,696,481 68,254 6,290,967 2,262,840 23 47,057 52,075 247,253 2,943,976 665,838	38,854,878 125,230
Authorised share capital Additional capital Reserve capital Social fund Retained earnings of prior period Losses of prio periods Profit/Loss of the accounting period TOTAL Shareholders' equity LONG-TERM DEBT CURRENT LIABILITIES Loans and credits, incl: Bank credits Loans Accounts payable, incl.: Suppliers Notes payable Accrued payroll Social funds Budget Prepayments received Other accounts payable Due to shareholders	38,880,753 125,230 - 1,314,937 (525,958) - 40,692,325 5,261,247 1,764,735 1,696,481 68,254 6,290,967 2,262,840 23 47,057 52,075 247,253 2,943,976 665,838 298,668	38,854,878 125,230
Authorised share capital Additional capital Reserve capital Social fund Retained earnings of prior period Losses of prio periods Profit/Loss of the accounting period TOTAL Shareholders' equity LONG-TERM DEBT CURRENT LIABILITIES Loans and credits, incl: Bank credits Loans Accounts payable, incl.: Suppliers Notes payable Accrued payroll Social funds Budget Prepayments received Other accounts payable Due to shareholders Deferred income	38,880,753 125,230 - 1,314,937 (525,958) - 40,692,325 5,261,247 1,764,735 1,696,481 68,254 6,290,967 2,262,840 23 47,057 52,075 247,253 2,943,976 665,838 298,668 189,609	38,854,878 125,230 1,340,790 (525,958) 583,916 41,276,219 5,289,280 1,543,216 1,404,639 138,577 6,482,738 2,154,560 23 82,524 47,726 207,079 2,906,143 1,043,931 298,668 176,051
Authorised share capital Additional capital Reserve capital Social fund Retained earnings of prior period Losses of prio periods Profit/Loss of the accounting period TOTAL Shareholders' equity LONG-TERM DEBT CURRENT LIABILITIES Loans and credits, incl: Bank credits Loans Accounts payable, incl.: Suppliers Notes payable Accrued payroll Social funds Budget Prepayments received Other accounts payable Due to shareholders	38,880,753 125,230 - 1,314,937 (525,958) - 40,692,325 5,261,247 1,764,735 1,696,481 68,254 6,290,967 2,262,840 23 47,057 52,075 247,253 2,943,976 665,838 298,668	38,854,878 125,230



INCOME STATEMENT (RAS)

'000 RUR	1st quarter 2005	1st quarter 2004
Net Revenues	10,701,552	9,104,378
Electicity	6,945,030	5,900,956
Heat	3,393,333	2,854,173
0ther	363,189	349,249
Cost of goods sold	(9,398,891)	(8,103,625)
Operating Profit	1,302,661	1,000,753
Interest income	44	239
Interest expenses	(106,178)	(95,285)
Other financial items gain	-	-
Other operating income	267,946	297,606
Other operational expenses	(457,746)	(444,705)
Other non-operating income	197,512	215,486
Other non -operating expenses	(174,530)	(409,733)
Pre tax profit	1,029,709	564,361
Income tax and other similar charges	(445,793)	(310,053)
Profit after tax	583,916	254,308
Exceptional income	-	-
Exceptional expenses	-	-
Net profit	583,916	254,308

CONTACT DETAILS

Gregory M. Kharenko, Acting Head of Investor Relations

Denis V. Kulle,Investor Relations Officer

tel. +7 (812) 326 5580; fax +7 (812) 318 3747 e-mail: kharenko@upr.energo.ru

tel. +7 (812) 318 3225, fax +7 (812) 318 3747 e-mail: kulle@upr.energo.ru