

Full Year 2014 Trading Volume Update



Disclaimer

By attending the meeting where this presentation is made, or by reading the presentation slides, you agree to the bound by the following limitations:

This presentation does not constitute or form part of and should not be construed as, an offer to sell or issue or the solicitation of an offer to buy or acquire securities of OJSC LSR Group ("hereinafter – the Company") or any of its subsidiaries in any jurisdiction or an inducement to enter into investment activity. No part of this presentation, nor the fact of its distribution, should form the basis of, or be relied on in connection with, any contract or commitment or investment decision whatsoever. The information in this document has been prepared by the Company solely for use at presentations. This document and its contents may not be distributed, published, reproduced (in whole or in part) by any medium or in any form.

No representation or warranty, express or implied, is made as to, and no reliance should be placed on, the fairness, accuracy, completeness or correctness of the information, or opinions contained herein. None of the Company nor any of its shareholders, directors, officers or employees nor any other person accepts any liability whatsoever for any loss howsoever arising from any use of this presentation or its contents or otherwise arising in connection therewith. The information set out herein may be subject to updating, completion, revision, verification and amendment and such information may change materially.

The information communicated in this document contains certain statements that are or may be forward looking. These statements typically contain the words «anticipate», «believe», «intend», «estimate», «expect», «will» and words of similar meaning. By their nature forward looking statements involve known and unknown risks, uncertainties and other factors which may cause our actual results, performance or achievements to be materially different from any future results, performance or achievements expressed or implied by such forward-looking statements. We assume no obligations to update amend or revise the forward-looking statements contained herein to reflect actual results, changes in assumptions or changes in factors affecting these statements. Investment in the Company will also involve certain risks. There maybe additional material risks that are currently not considered to be material or of which the Company and its advisors or representatives are unaware.

The forward-looking statements in this presentation are based upon various assumptions, many of which are based, in turn, upon further assumptions, including without limitation, management's examination of historical operating trends, data contained in our records and other data available from third parties. Although we believe that these assumptions were reasonable when made, these assumptions are inherently subject to significant uncertainties and contingencies which are difficult or impossible to predict and are beyond our control and we may not achieve or accomplish these expectations, beliefs or projections. In addition, important factors that, in our view, could cause actual results to differ materially from those discussed in the forward-looking statements include the achievement of the anticipated levels of revenues, profitability and growth, cost and synergy of our recent acquisitions and restructuring, the timely development and acceptance of new products, the impact of competition and competitive pricing, the ability to obtain necessary regulatory approvals and the ability to fund our future operations and capital needs through borrowing or otherwise, the ability to successfully implement any of our business strategies, the ability to integrate our business and to realize anticipated cost savings and operational benefits from such integration, our expectations about growth in demand for our products and services, the effects of inflation, interest rate and exchange rate fluctuations, and our success in identifying other risk to our business and managing the risk of the aforementioned factors, the condition of the economy and political stability in Russia and the other markets of operations and the impact of general business and global economic conditions.

Under no circumstances shall this document constitute an offer to sell or a solicitation to buy securities in any jurisdiction, including the United States of America, and nothing in this document should be construed as a recommendation or advice to any person to purchase any securities.

The distribution of this presentation in some jurisdictions may be restricted by law and persons into whose possession this presentation comes should inform themselves about, and observe, any such restrictions.



Agenda

- 1. Operating Results
- 2. Market update



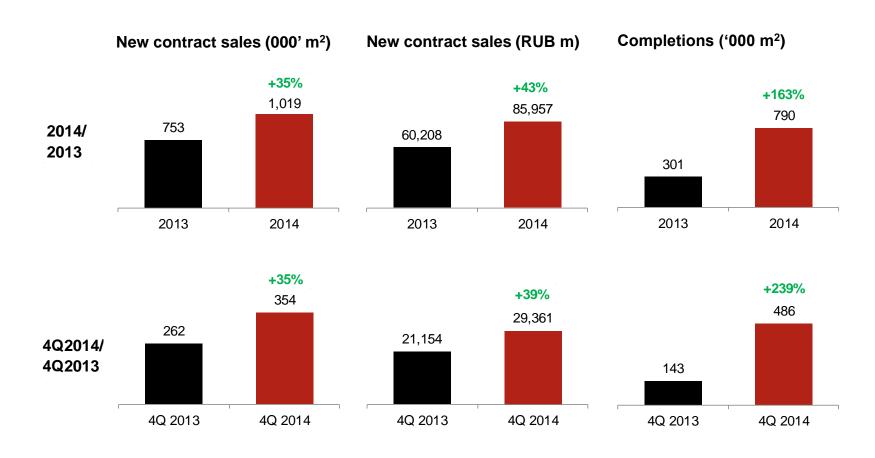
Full Year 2014 Results Highlights

Operational Highlights

- New contract sales 1,019 th m² (+35%). Value of the contracts RUB 86bn (+43%),
- 1.1m m² of NSA launched to the market,
- The share of mortgages contracts was 35%
- Construction volume increased by 15%, up to 990 th m²,
- Increase in sales of building materials: cement 1,531 th tonnes (+17%), ready-mix concrete
 1,613 th m³ (+8%), brick 334m units (+70%), aerated concrete 1,355 th m³ (+12%).



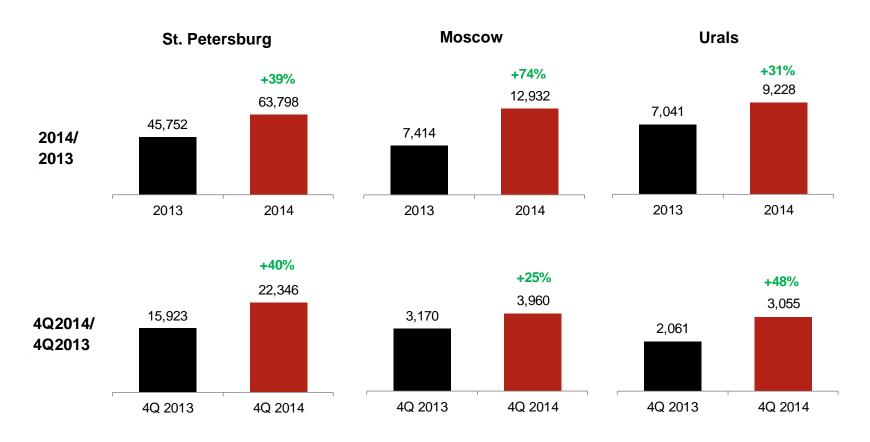
Real estate development





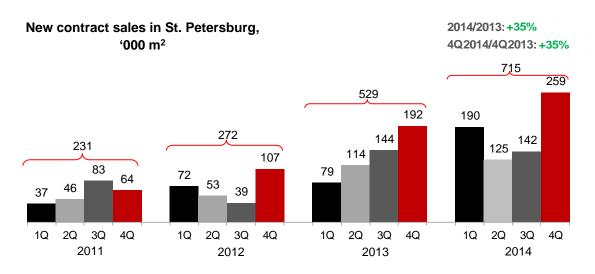
Real estate development (region breakdown)

New contract sales (RUB m)



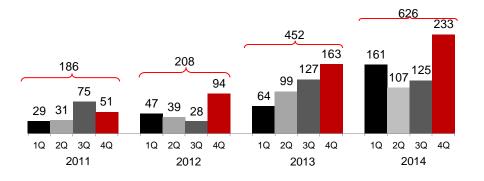


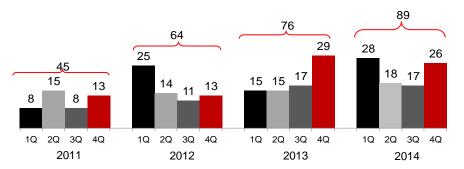
Real estate development: St. Petersburg



New contract sales in mass market segment, '000 m²

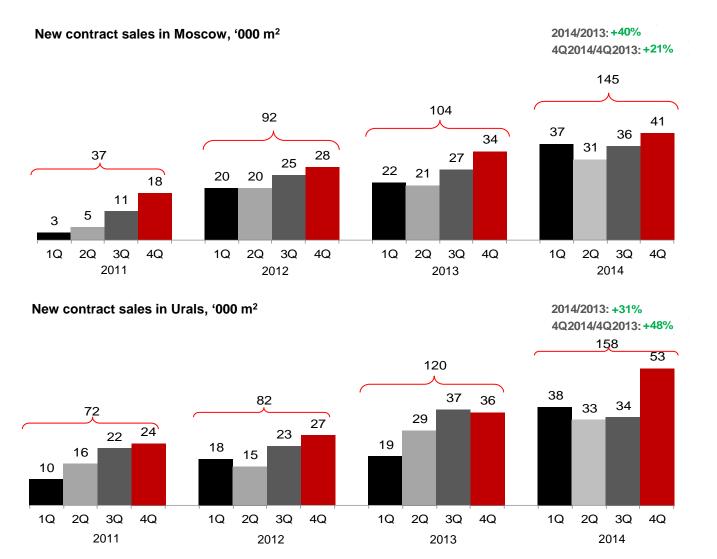
2014/2013: +38% 4Q2014/4Q2013: +43% New contract sales in elite segment, '000 m² 2014/2013: +17% 4Q2014/4Q2013: -10%







Real estate development: Moscow and Urals





Key project launches 2014

St. Petersburg



Shuvalovskiy Karyer 422 th m²

launched in August



Morskoy 29 11 th m²

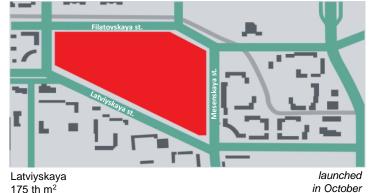
launched in December





Rassvetny (40-Letiya Komsomola) 182 th m²

launched in June



2014 total new supply: 1.1m m²

(including new supply in the projects already launched to the market)



Key project launches 2015

St. Petersburg



Tsvetnoy Gorod 3 m m^2



Oktyabrskaya Naberezhnaya 558 th m²



Baskov / Korolenko 46 th m²



Smolenskaya 14 23 th m²

Moscow



ZiL project 1.57 m m²




990 th m²




Leningradskoe shosse 58 49 th m²

Yekaterinburg



Repina-Zavodskaya 34 th m²



Rastochnaya 12 th m²

2015 total new supply: 1.2m m²

(including new supply in the projects already launched to the market)

Moscow



Key acquisitions 2014



ZiL project

NSA: 1.57 m m² Total area: 65 ha

Construction start: 2015

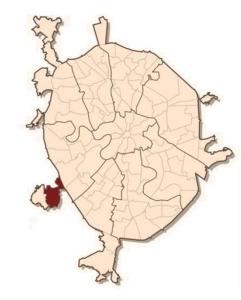
Completion date: December 31, 2022



NSA: 990 th m²

Construction start: 2015

Completion date: end of 2019







Rzhevka project

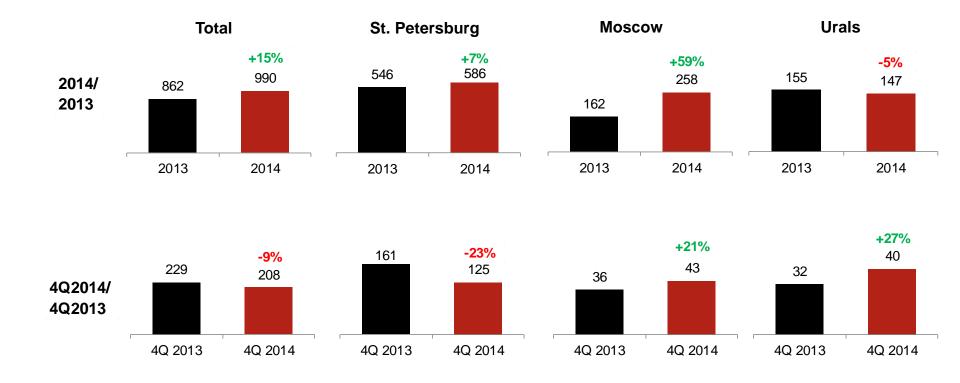
NSA: around 1 m m² Total area: 175 ha

Construction start: 2016



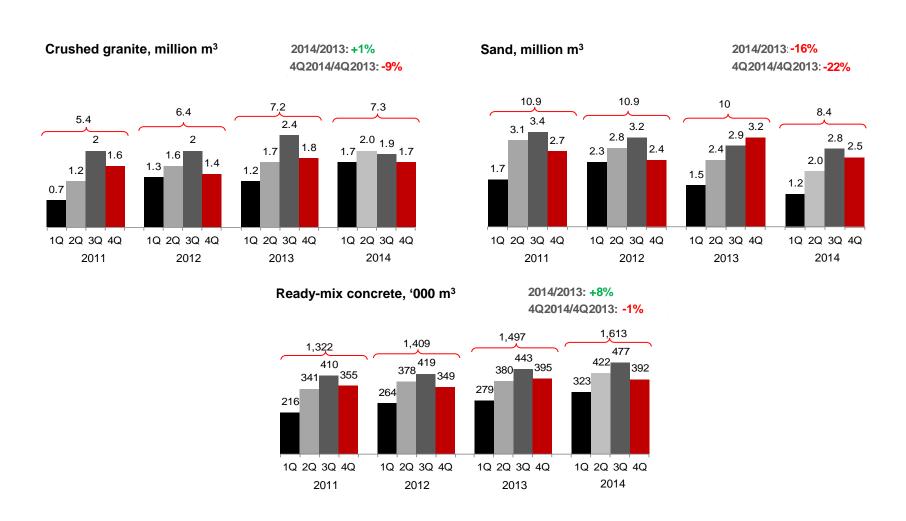
Construction

Volume of construction works, '000 m²



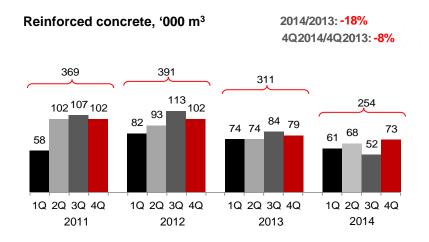


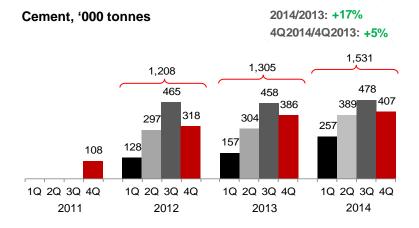
Building materials: Aggregates and Ready-Mix Concrete





Building materials: Reinforced Concrete and Cement

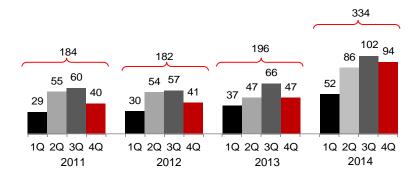


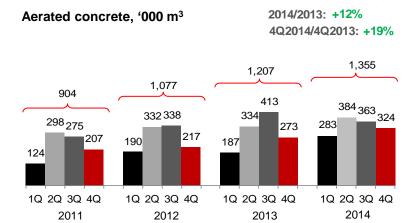




Building materials: Bricks and Aerated Concrete







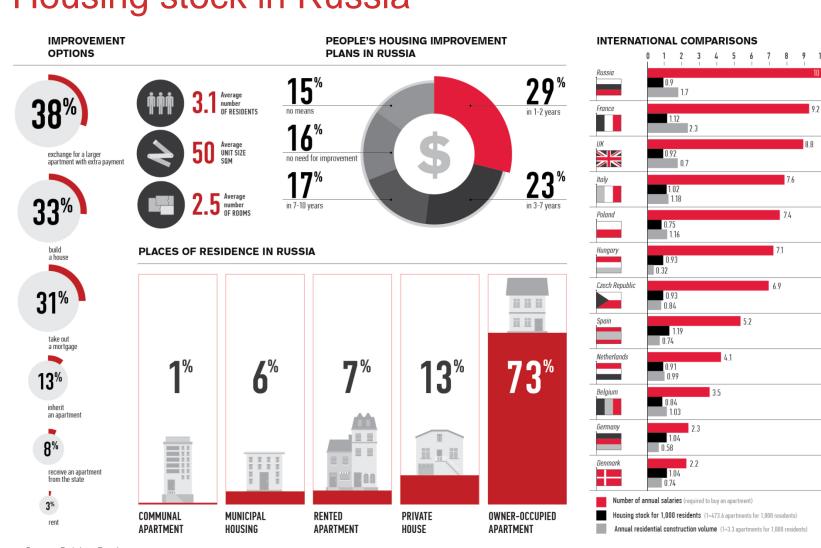


Agenda

- 1. Operating Results
- 2. Market update



Housing stock in Russia

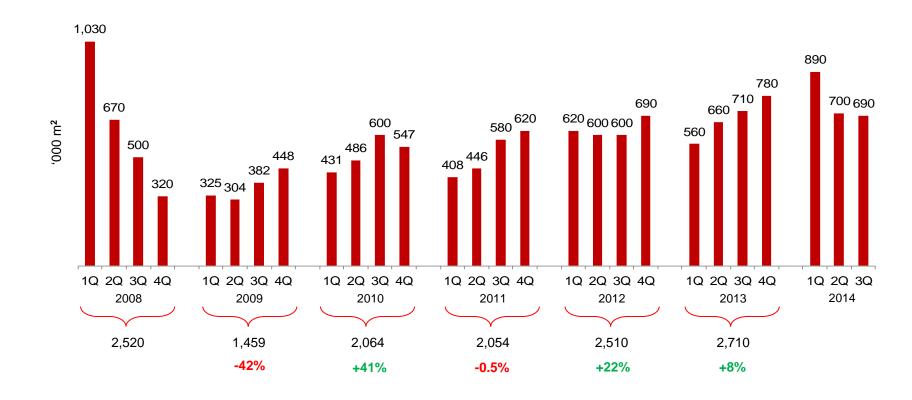


Source: Deloitte. Romir



Sales of new apartments

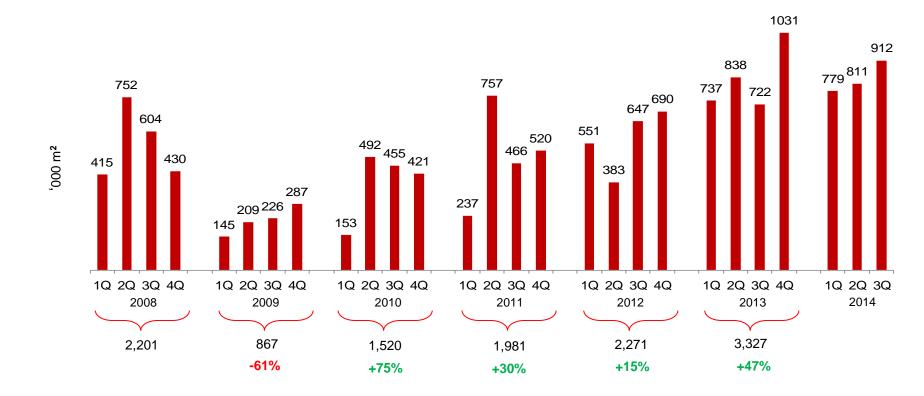
Sales of new apartments in St. Petersburg





Supply of new apartments

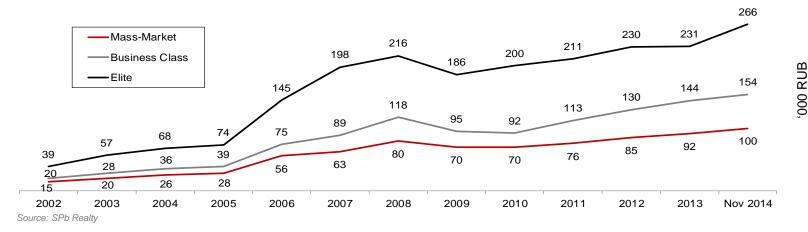
Supply of new apartments in St. Petersburg

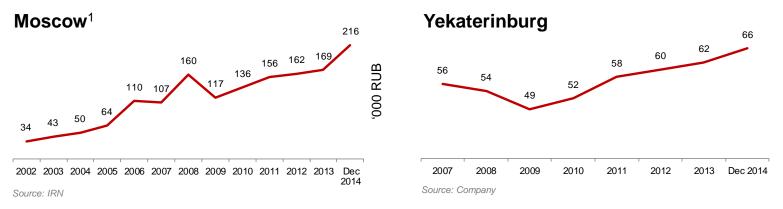




New residential real estate price development in St. Petersburg, Moscow and Yekaterinburg

St. Petersburg



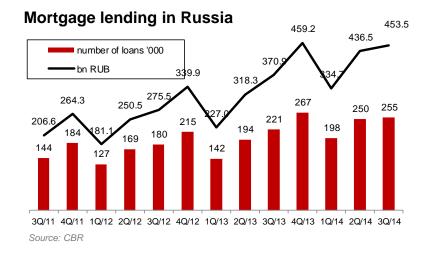


Notes: Prices as of the end of the respective periods

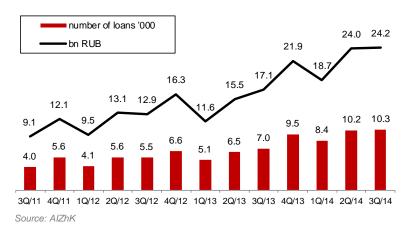
¹⁾ IRN Index is calculated on the basis of prices in both primary and secondary markets



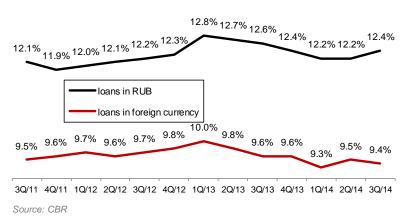
Mortgage lending



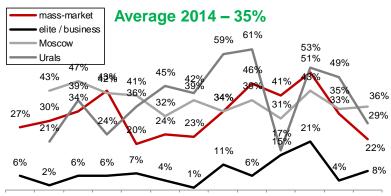
Mortgage lending in St. Petersburg



Average mortgage rates in Russia



LSR mortgage sales in Regions by number of deals



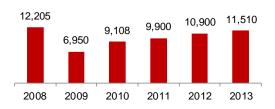
40/11 10/12 20/12 30/12 40/12 10/13 20/13 30/13 40/13 10/14 20/14 30/14 40/14

Source: Company

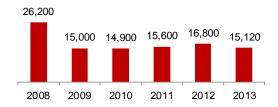


Building materials market volumes in St. Petersburg and the Leningrad region

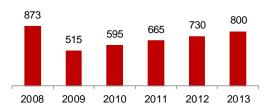
Crushed granite, '000 m³



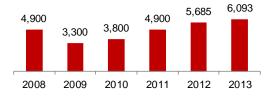
Sand, '000 m³



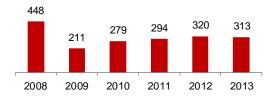
Reinforced concrete, '000 m³



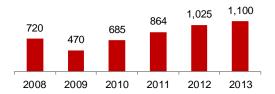
Ready-mix concrete, '000 m³



Bricks, million nf



Aerated concrete, '000 m³



Source: Reshenie



Contacts

LSR Group Investor Relations

Yuri Ilyin 36 Kazanskaya Street, St Petersburg 190031, Russia

Phone: +7 812 326 9329 Mob: +7 921 906 7777 Email: ilyin@lsrgroup.ru

