# **Investor presentation**

22 November 2012



## **Disclaimer**

IMPORTANT: You must read the following before continuing.

The following applies to the presentation (the "Presentation") following this important notice, and you are, therefore, advised to read this important notice carefully before reading, assessing or making any other use of the Presentation. In assessing the Presentation, you unconditionally agree to be bound by the following terms, conditions and restrictions, including any modifications to them any time that you receive any information from Etalon Group Limited ("Etalon Group" or the "Company") as a result of such access.

This Presentation has been prepared by the Company for informational purposes only and does not constitute or form part of, and should not be construed as, an offer or invitation to sell or issue, or any solicitation of any offer to subscribe for or purchase any securities of Company in any jurisdiction or an inducement to enter into investment activity. This Presentation is strictly confidential and may not be copied, distributed, published or reproduced in whole or in part, or disclosed or distributed by recipients to any other person in any form. Failure to comply with this restriction may constitute a violation of applicable laws.

This Presentation (i) is not intended to form the basis for any investment decision and (ii) does not purport to contain all the information that may be necessary or desirable to evaluate the Company fully and accurately, and (iii) is not to be considered as recommendation by the Company or any of its affiliates that any person (including a recipient of this Presentation) participate in any transaction involving the Company or its securities. The information contained in this Presentation has not been independently verified and the Company does not undertake any obligation to do so. No representation, warranty or undertaking, express or implied, is made as to, and no reliance should be placed on, the fairness, accuracy, completeness or correctness of the information or the opinions contained herein or any other material discussed in connection with the Presentation. Neither the Company nor any of its directors, officers, employees, shareholders, affiliates, advisors or representatives shall have any liability whatsoever (in negligence or otherwise) for any loss howsoever arising from any use of this Presentation or its contents or otherwise arising in connection with the Presentation.

Any 'forward-looking statements', which include all statements other than statements of historical facts, including, without limitation, forecasts, projections and any statements preceded by, followed by or that include the words 'targets', 'believes', 'expects', 'aims', 'intends', 'will', 'may', 'anticipates', 'would', 'could' or similar expressions or the negative thereof, involve known and unknown risks, uncertainties and other important factors beyond the Company's control that could cause the actual results, performance or achievements to be materially different from future results, performance or achievements expressed or implied by such forwardlooking statements. Forward-looking statements include statements regarding: our construction programme and future construction and development projects (information concerning which is being provided solely on an indicative basis for information purposes only and is subject to change without notice); strategies, outlook and growth prospects; future plans and potential for future growth; liquidity, capital resources and capital expenditures; growth in demand for products; economic outlook and industry trends; developments of markets; the impact of regulatory initiatives; and the strength of competitors. Such forward-looking statements are based on numerous assumptions by management regarding present and future business strategies and the environment operating in the future. Although the Company believes that these assumptions were reasonable when made, these assumptions are inherently subject to significant uncertainties and contingencies which are difficult or impossible to predict and are beyond its control. Neither the Company, nor any of its agents, employees or advisors intend or have any duty or obligation to supplement, amend, update or revise any of the forward-looking statements contained in this Presentation.

The information contained in this document is provided as at the date of this Presentation and is subject to change without notice. Neither the Company nor any of its agents, directors, officers, employees, shareholders, affiliates, advisors or representatives intend or have any duty or obligation to supplement, amend, update or revise any information contained in this Presentation.

This Presentation contains certain full year financial information based on the Company's audited consolidated IFRS accounts and certain half year financial information based on the Company's reviewed IFRS accounts. It also includes certain non-IFRS financial information, such as Earnings before interest, taxes, depreciation and amortization ("EBITDA") and EBITDA margin, which has not been audited or reviewed by the Company's auditors.

Neither the Presentation nor any copy of it may be taken or transmitted into the United States of America, its territories or possessions, or distributed, directly or indirectly, in the United States of America, its territories or possessions. This Presentation does not contain or constitute and should not be construed as an offer to sell or the solicitation of an offer to buy securities in the United States. No securities of the Company have been registered or are intended to be registered under the Securities Act of 1933, as amended (the "Securities Act"), or the securities laws of any state of the United States, and unless so registered may not be offered or sold except pursuant to an exemption from, or in a transaction not subject to, the registration requirements of the Securities Act and applicable state securities laws. Any failure to comply with these restrictions is a violation of U.S. federal or applicable state securities laws.

In any EEA Member State that has implemented the Prospectus Directive, this Presentation is only addressed to and is only directed at qualified investors in any relevant Member State within the meaning of the Prospectus Directive. The expression "Prospectus Directive" means Directive 2003/71/EC (and amendments thereto, including Directive 2010/73/EU, to the extent implemented in any relevant Member State) and includes any relevant implementing measure in any relevant Member State.

This Presentation is only being distributed to and is only directed at (i) persons who are outside the United Kingdom or (ii) investment professionals within the meaning set out in Article 19(5) of the Financial Services and Markets Act 2000 (Financial Promotion) Order 2005, as amended (the "Order") or (iii) high net worth companies, and other persons to whom it may lawfully be communicated, falling within Article 49(2)(a) to (d) of the Order (all such persons in (i), (ii) and (iii) above together being referred to as "Relevant Persons"). Securities in the Company are only available to, and any invitation, offer or agreement to subscribe, purchase or otherwise acquire such securities will be engaged in only with, Relevant Persons. Any person in the United Kingdom who is not a Relevant Person should not act or rely on this Presentation or any of its contents.

Neither this Presentation nor any copy of it may be taken or transmitted into Australia, Canada, South Africa, the Hong Kong Special Administrative Region of the People's Republic of China or Japan or to any securities analyst or other person in any of those jurisdictions. Any failure to comply with this restriction may constitute a violation of applicable securities law. The distribution of this presentation in other jurisdictions may be restricted by law and persons into whose possession this presentation comes should inform themselves about, and observe, any such restrictions. The Company has not registered and does not intend to register any of its securities under the applicable securities laws of Australia, Canada, South Africa, the Hong Kong Special Administrative Region of the People's Republic of China or Japan, and, subject to certain exceptions, its securities may not be offered or sold within Australia, Canada, South Africa, the Hong Kong Special Administrative Region of the People's Republic of China or Japan or to any national, resident or citizen of Australia, Canada, South Africa, the Hong Kong Special Administrative Region of the People's Republic of China or Japan. Information contained in this Presentation is not an offer, or an invitation to make offers, sell, purchase, exchange or transfer any securities in Russia or to or for the benefit of any Russian person, and does not constitute an advertisement of any securities in Russia. This information must not be passed on to third parties or otherwise be made publicly available in Russia. The Company's securities have not been and will not be registered in the Russian Federation or admitted to public placement and/or public circulation in the Russian Federation except as permitted by Russian law.

This Presentation does not constitute or form a part of, and should not be construed as, (i) an advertisement of any securities of the Company, or an offer, or an invitation (including an invitation to make an offer) by or on behalf of the Company in the Russian Federation or in any other jurisdiction or (ii) any promise or representation that any such offer or invitation will be made and shall not form the basis of, nor may it accompany, nor form part of, any contract to acquire any securities of the Company in the Russian Federation or in any other jurisdiction.

This Presentation is not directed to, or intended for distribution to or use by, any person or entity that a citizen or resident located in any locality, state, country or other jurisdiction where such distribution, publication, availability or use would be contrary to law or regulation or which would require registration of licensing within such jurisdiction.

By receiving and reading this Presentation, you agree to be bound by the restrictions in this disclaimer, and acknowledge that that you will be solely responsible for your own assessment of the market, the market position of the Company and any securities of the Company and that you will conduct your own analysis and be solely responsible for forming your own view of the potential future performance of the Company's business.



## Today's presenting team



Viacheslav Zarenkov

**President of Etalon Group** 

Chairman of the Board of Directors
Founding shareholder and

Founded Etalon in 1987



**Anton Evdokimov** 

CFO of Etalon Group Member of the Board of Directors

With Etalon Group since 1998



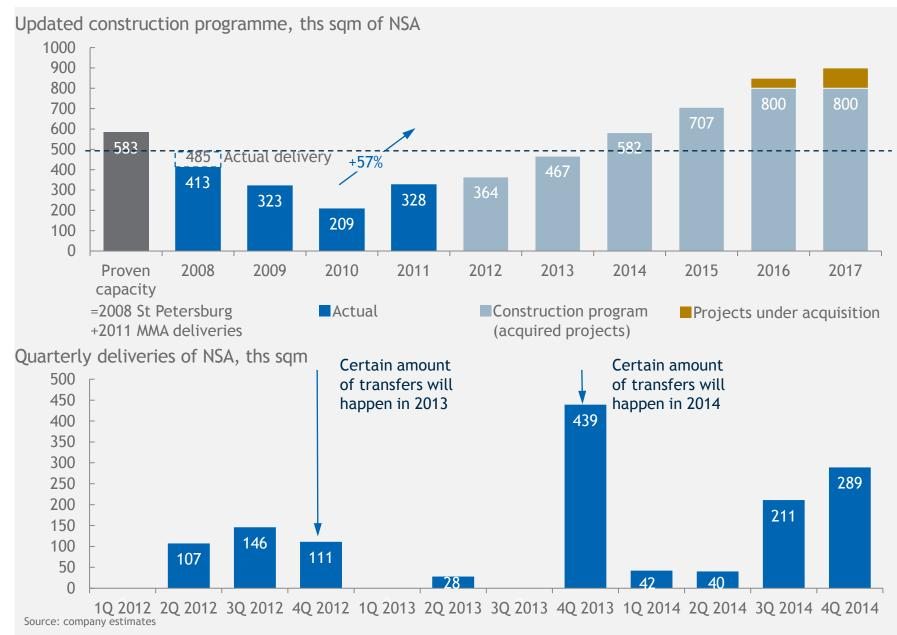
**Dmitri Boulkhoukov** 

Head of Investments of Etalon Group

Member of the Board of Directors

With Etalon Group since 2007

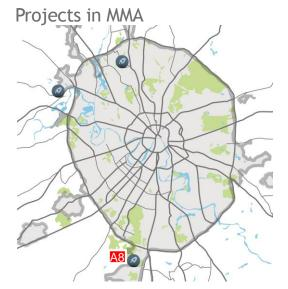
## **Construction programme: update**



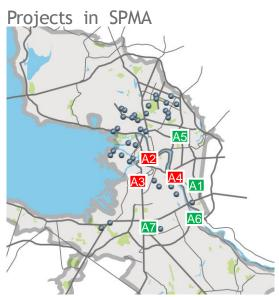


## 2012 eight step programme & 25% growth in NCS in 2012

New projects scheduled for launch in 2012



	Project	NSA, ths sqm	Status
A2	Tsarskaya stolitsa	384	Expect to launch next year
A8	Etalon-City	419	Expect to launch next year
A1	Lastochkino gnezdo	311	Launched
A6	Rechnoy	114	Construction permit obtained, launch due 11/2012
A4	Molodejny	112	Expect to launch before year end
A7	Letniy	65	Launched
A3	Galant	49	Expect to launch before year end
A5	Marshala Tukhachevskogo	24	Launched
	Total	1,478	





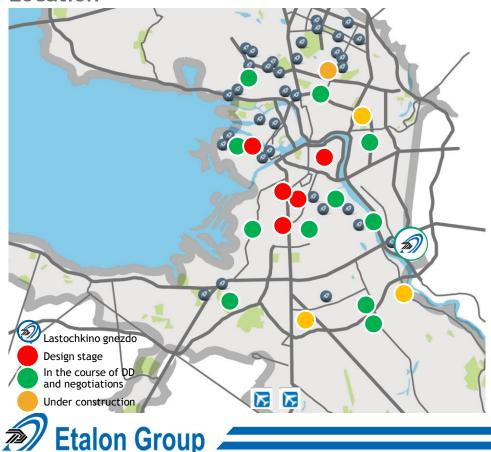


# Project Lastochkino gnezdo: Planning permit for 2nd stage obtained

### Overview

- Located close to Neva river in 500 m from Oktyabrskaya embankment (approximately 20 minutes by car to the centre of St. Petersburg) - and just 2 km to the KAD ring road
- Second largest project on sale in St. Petersburg. 311 ths sqm planned NSA
- Consists of 2 phases. Etalon Group launched project in 2012 and plans to complete in 2015
- Cash collections are expected at USD 670 mn

### Location



## Planning permit

226015/2012-14845(2)



#### ПРАВИТЕЛЬСТВО САНКТ-ПЕТЕРБУРГА

ПОСТАНОВЛЕНИЕ

12.11.2012

№ 1196

Об утверждении проекта планировки с проектом межевания территории, ограниченной Октябрьской паб., проектируемым проездом, проездом № 1, административной границей Санкт-Петербурга, в Невском районе

В соответствии со статьей 45 Градостроительного кодекса Российской Федерации и в целях обеспечения градостроительного развития территории, ограниченной Октябрьской наб., проектируемым проездом, проездом №1, административной границей Санкт-Петербурга, в Невском районе Правительство Санкт-Петербурга

#### постановляет:

- Утвердить проект планировки территории, ограниченной Октябрьской наб., проектируемым проездом, проездом № 1, административной границей Санкт-Петербурга, в Невском районе в составе:
- 1.1. Чертеж планировки территории, ограниченной Октябрьской наб., проектируемым проездом, проездом № 1, административной границей Санкт-Петербурга, в Невском районе (красные линии, линии связи, объекты инженерной и транспортной инфраструктур) согласно приложению № 1.
- 1.2. Чертеж планировки территории, ограниченной Октябрьской наб., проектируемым проездом, проездом № 1, административной границей Санкт-Петербурга, в Невском районе (линии, обозначающие дороги, улицы, проезды, проходы к водным объектам общего пользования и их береговым полосам; границы зон планируемого размещения объектов капитального строительства) согласно приложению № 2.
- 1.3. Положение о размещении объектов капитального строительства, характеристиках планируемого развития территории и характеристиках развития систем социального, транспортного обслуживания и инженерно-технического обеспечения, необходимых для развития территории, ограниченной Октябрьской наб., проектируемым проездом, проездом № 1, административной границей Санкт-Петербурга, в Невском районе согласно приложению № 3.
- Утвердить проект межевания территории, ограниченной Октябрьской наб., проектируемым проездом, проездом №1, административной границей Санкт-Петербурга, в Невском районе в составе:
- 2.1. Чертеж межевания территории, ограниченной Октябрьской наб., проектируемым проездом, проездом №1, административной границей Санкт-Петербурга, в Невском районе (красные линии, границы зон с особыми условиями использования территории) согласно приложению № 4.



## At a glance

### Presence in rapidly growing markets

- •Dominant player in "comfort class" (sweet spot between economy and business class) in Russia
- Focus on "Golden Triangle" of Moscow, Greater Moscow Area and St. Petersburg
- Leader in St. Petersburg\* real estate market with c. 11% market share<sup>(1)</sup>

### Strong delivery track record

- 3.0 mln sqm commissioned since inception in 1987
- 25 years of construction & development experience

### True vertical integration

- All stages of development cycle
- · Large-scale multi-phase projects
- Country-wide sales network
- 40 business units with c. 4,000 people
- \* St Petersburg metropolitan and Moscow metropolitan areas respectively <sup>(1)</sup> Average annual market share of total residential completions in the private sector (excluding individual construction) between 2000 and 2011 in St. Petersburg;
- <sup>(2)</sup> Net debt as of 31.12.2010, EBITDA for 2010; based on audited consolidated IFRS accounts of Etalon Group; <sup>(3)</sup> 'B' long-term & 'B' short-term corporate credit ratings of SSMO LenSpetsSMU with 'Stable' outlook (last reconfirmed on 10.01.2012):

### Liquidity and credit ratings

- Secure liquidity position supported by pre-sales cash collections
- Low leverage: 0.6x Net debt / EBITDA as of 31.12.2010 (2), Net cash = US\$167 mln as of 31.12.2011
- Credit rating by S&P's: B/Stable/B (3)

### Rapidly expanding projects portfolio

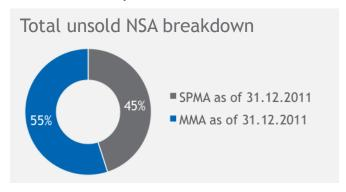
- Land bank of 3.78 mln sqm (equivalent of c. 16 Empire State Buildings)
- Land bank sufficient until 2017
- Projects portfolio focused on cash-flow generation
- Focus on comfort class segment
- Land bank secured to 2x delivery volume by 2012 and 4x by 2014

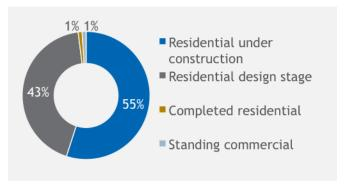
### Corporate governance

- 10 BoD members, five NEDs
- Fully accomplished Board of Directors with appropriate representation of interests of all investor groups
- Quarterly trading updates and semi-annual financial reporting
- Official guidance on deliveries and new contract tales

Ticker	ETLN:LI
Market capitalization	USD 1,401 mln (21.11.2012)
Share price	USD 4.75 (21.11.2012)

### Portfolio composition

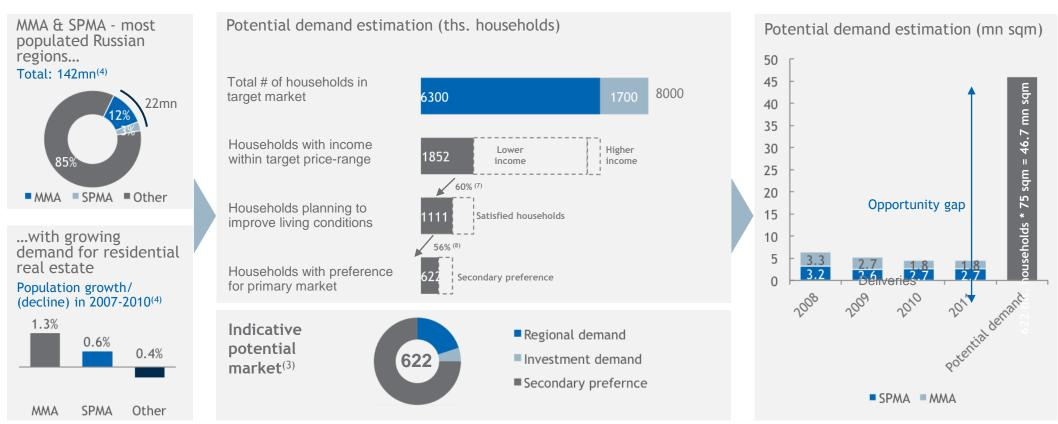






## Multiple generations of growth opportunity

### MMA and SPMA are the most attractive residential markets in Russia



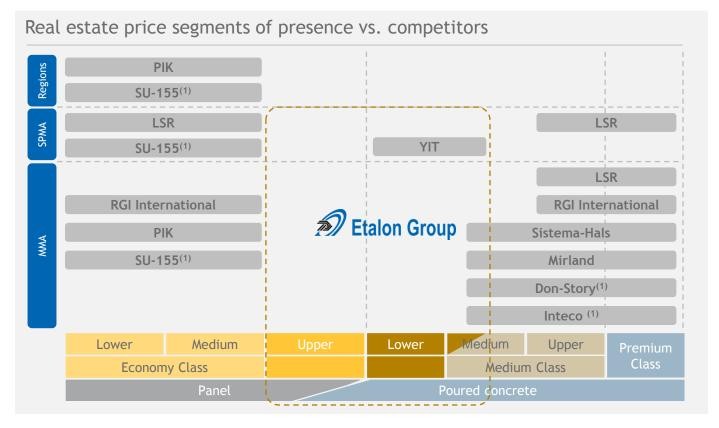
# The above set of simple assumptions further supports the existence of significant unsatisfied demand for value-added housing in MMA and SPMA

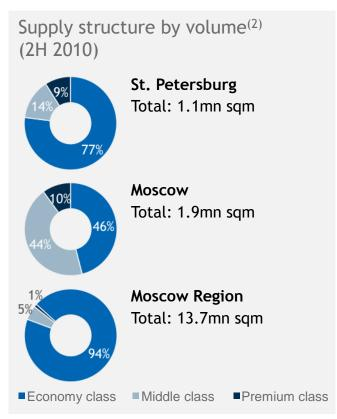
(1)Company estimates based on Rosstat's methodology and data; includes additional demand from mortgage users - share of sales with mortgage in total sales is 12%, according to MER (assuming no overlap between mortgage and instalments customers); (2)1H2010 new supply volume of Middle Class residential properties on the primary market, according to MIAN and SPb Realty, converted from sqm into housing units, assuming that 1 flat = 85.3 sqm (average flat size in Russia in 2009, Rosstat)); (3)The demand structure shown on the pie chart is for indicative purposes; (4) Rosstat data as of January 2010; (5)Residential real estate commissioning, excluding individual construction; (6)Calculated as residential real estate commissioning volume in 2009 (excluding individual construction) multiplied by average real estate RIR prices on the primary market in 2009 and divided by end of period official CBR RUR/US\$ south (RUR/US\$ 30.5); (7)60% of households plan to improve living conditions (source - Rosstat; Comcon, 2010); (8)56% of consumers prefer primary vs. secondary residential real estate market (Source - Metrinfo survey in Moscow, 1H 2010)



## Unique price, product and market combination

Etalon Group is attractively positioned in high quality, yet affordable real estate segment





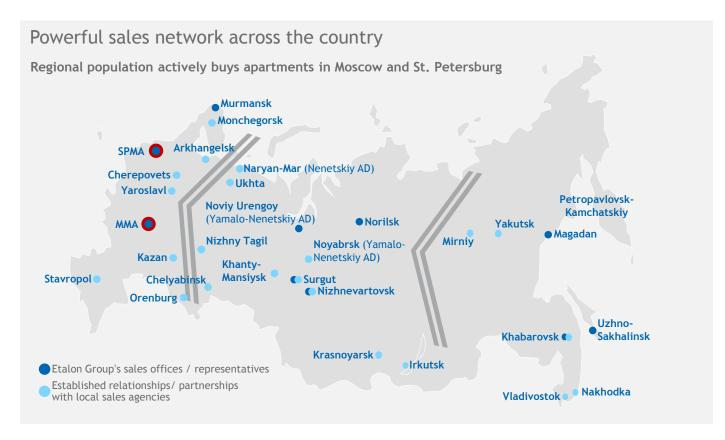
- Etalon Group is positioned in Upper Economy Class and Lower Middle Class market segment with fewer number of competitors
- Economy Class and Middle Class price segments dominate both SPMA and MMA real estate markets, with marginal share of premium class
- Competitive pricing combined with upscale poured concrete technology is able to target a very wide universe of customers

<sup>(2)</sup>Based on the total area of residential apartments available for sale on primary market at the end of 2H 2010



<sup>(1)</sup>Non-public peers

## Nationwide sales & marketing network supports sustainable contracting



- Etalon Group sales force is focused on the regions with the largest disposable income
- Key markets: SPMA and MMA
- 30 cities covered with 10 sales offices in St. Petersburg and 10 sales offices nationwide
- External professional marketing and sales service agents engaged nationwide

(1)Average monthly disposable income, Rosstat data as of 3Q 2010; RUR values were converted into US\$ at official CBR average exchange rate in 3Q 2010 (30.62 RUR/US\$); (2)Source: management accounts

# Etalon Group's regional sales geography (2010)<sup>(2)</sup>

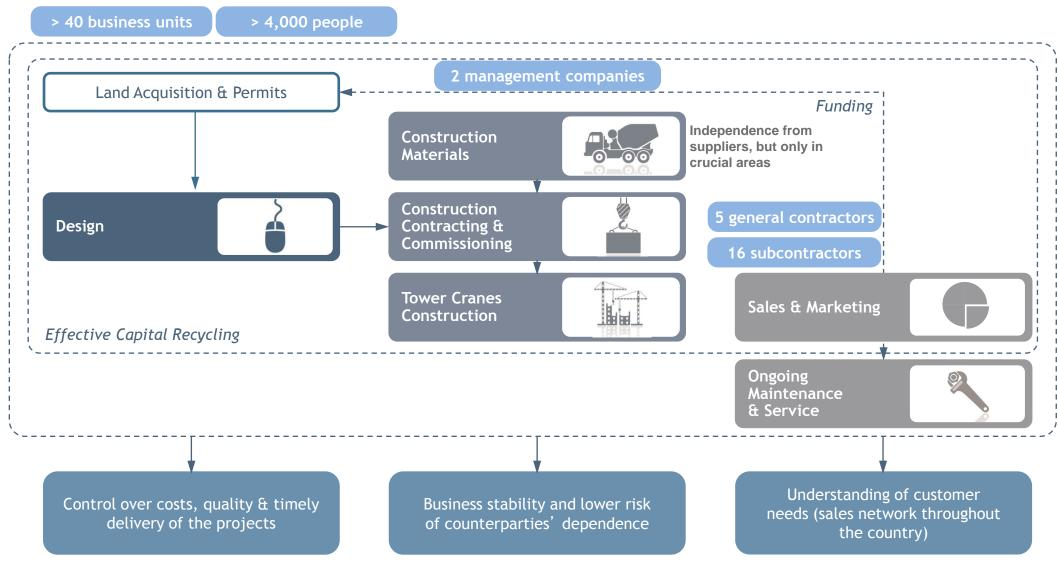
Region	Share in sales
Leningrad region	3.9%
Khanty-Mansijsk AD	3.2%
Yamalo-Nenets AD	2.0%
Kamchatsky Krai	1.9%
Sakhalin region	1.2%
Magadan region	0.9%
Yakutia	0.6%
Nenets AD	0.2%
Other Russian regions	9.9%
Foreigners	0.6%
Total:	28.5%

# The Group's flats are sold in 9 out of 10 richest Russian regions





# Strategic vertical integration: control over costs, quality and timing Etalon Group operates in every part of property development process



<sup>(1)</sup>Brick plant and concrete products plant. Own production only for "bottleneck" construction materials

<sup>(3)</sup>Construction to third parties



<sup>(2)38</sup> Liebherr tower cranes (of which 37 were manufactured in 2006-2008). Data as of 31.12.2010

## Board of Directors represents interests of all investor groups

#### **FOUNDERS**



Viacheslav Zarenkov

Chairman of the Board of Directors, Founding shareholder and President of Etalon Group

#### Experience and awards

- 43 years of experience in construction industry
- Honored builder of Russia<sup>(1)</sup>

#### Education

- Institute of Civil Engineering and SPb University of the Internal Affairs
- PhD in Economics, PhD in Technical Sciences, PHD in Architecture, Professor



Dmitri Zarenkov

First Vice-President of Etalon Group

#### Experience and awards

- 16 years of experience in construction industry
- Honored builder of Russia<sup>(1)</sup>; Certificate of Honour of the Ministry of Regional Development

#### Education

- Institute of Aeronautical Instrumentation, SPb University of Architecture & Civil Engineering and SPb University of Internal Affairs
- PhD in Engineering

#### NON-EXECUTIVE DIRECTORS



Michael John Calvey

Senior partner at Baring Vostok since 1999



- Member of the board of Europlan, Volga Gas, Gallery Media Group, etc.
- Worked at EBRD, Salomon Brothers, Sovlink Corporation
- Ex-Member of the board of CTC Media, Golden Telecom, Burren Energy

#### Education

 University of Oklahoma and London School of Economics



**Alexey Kalinin** 

Senior partner at Baring Vostok

#### Experience and awards

- With Baring Vostok since 1999
- · Worked at Alfabank and Alfa Capital
- Chairman of the Board of Directors at Volga Gas, member of the board of directors at Samarenergo and two Russian glass companies

#### Education

- Moscow Power Engineering University
- PhD in Engineering



Martin Cocker

INED at Etalon Group

#### Experience and awards

- 16 years of experience in audit, 3 years - in construction industry
- Runs his own development business in Portugal
- Worked at Deloitte & Touche, KPMG and Ernst & Young in Russia, Kazakhstan and UK

#### Education

• University of Keele



Peter Touzeau

Client Director at International Private Equity Services (Guernsey) Limited



- Director of the General Partners Boards of a number of Guernsey private equity funds
- Director of the Board of the Investment Advisor to the funds investing in Russia, board member of a number of their portfolio companies
- Worked at Sedgwick Management Services (Guernsey) Limited, Marsh Management Services (Guernsey) Ltd

#### Education

Oatlands College



Anton Poriadine

INED at Etalon Group

#### Experience and awards

- 10 years of experience in strategy consulting at A.T. Kearney. Partner and Vice President at A.T. Kearney
- Previously project manager at Barents International Markets B.V., Corporate Development and Project Finance Director at Torno Internazionale S.p.A., deputy General Manager of St. Petersburg Foundation for Enterprise Development

#### Education

 St. Petersburg Technical University and Business School at the University Of Rochester

#### **EXECUTIVE DIRECTORS**



Alexander Shkuratov

Advisor to the President of Etalon Group

#### Experience and awards

- 6 years of experience in construction industry
- Worked at Baring Vostok, Carlyle Group, E&Y, Deloitte

#### Education

• Finance Academy under the Government of Russia



#### **Anton Evdokimov**

CFO of Etalon Group

#### Experience and awards

- 26 years of experience in construction industry
- Certificate of Honour of the Ministry of Regional Development of Russia

#### Education

 Leningrad Engineering Construction Institute, SPb State University and International Banking Institute, MBA



#### **Dmitri Boulkhoukov**

Head of investments of Etalon Group

#### Experience and awards

- 6 years of experience in construction industry
- Worked at Renaissance Partners, Carlyle Group, Deloitte, E&Y

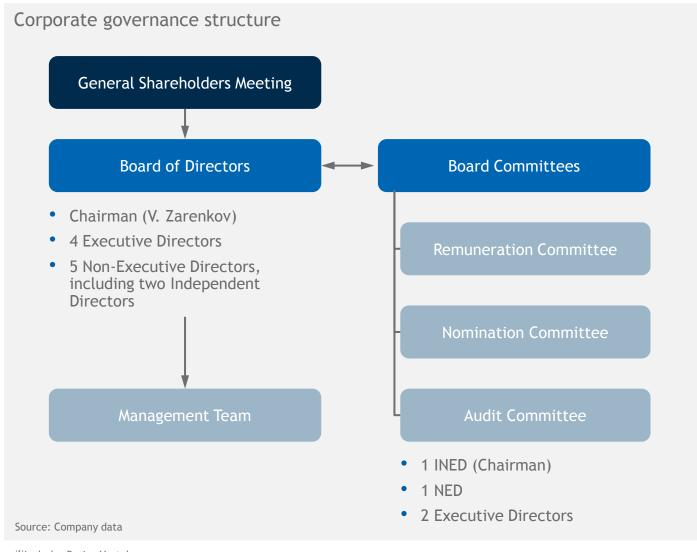
#### Education

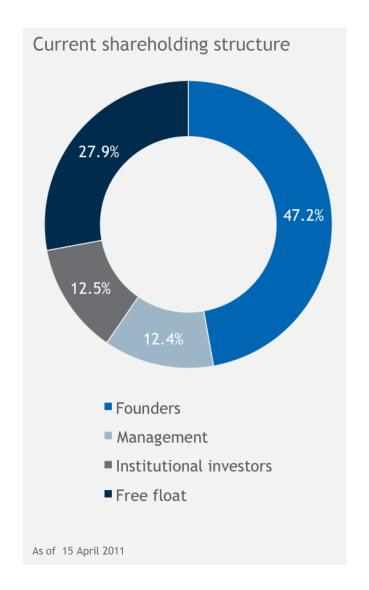
Moscow State University named after Lomonosov

(1) Title granted by President of Russia



## Strong corporate governance and cornerstone international investor

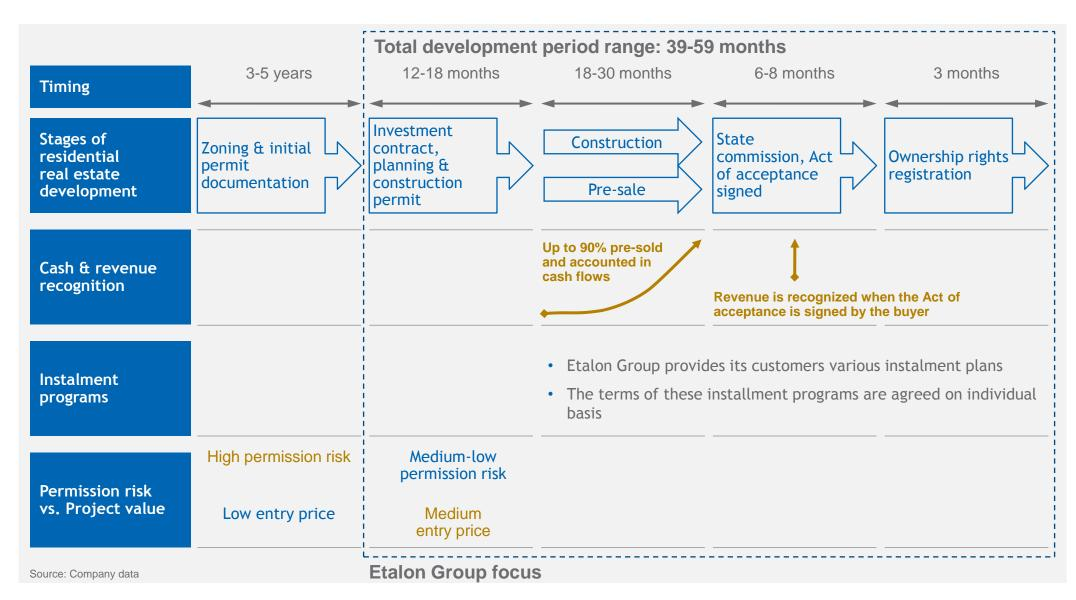




(1)includes Baring Vostok



## Revenue recognition scheme





## Industrial construction

### **Description**

•Etalon Group is a leader in industrial construction in the North-West region of Russia with superb track record throughout its history

### Track-record

- •We have contributed to 15 milestone projects
- •Heat & power station, two hotels, four car assembly plants, shipyards, machinery plant, fitness and sports center etc.

### **Strategy**

- •12 projects under way
- •Etalon Group plans to continue developing its industrial construction operations and maintain its share in total business

### **Diversification benefits**

- •Ability and expertise to provide quality construction services to well-known international and local companies facilitates Group's brand development
- •Allows to maintain skilled work force during market downturn

### Selected industrial projects completed by Etalon Group



Poling and gridding




Design & construction (increase of production capacities)



Poling & road infrastructure construction



Infrastructure & site for the finished good



Construction of workshop & transportation utilities



Full construction cycle



Turn-key project, which involved design and construction of an industrial building



Foundation construction for a cooling tower and main building



Renovation of the existing building and building up two additional floors



## **Income statement**

Mn USD	2009	2010	2011	1H 2011	1H 2012
Revenue	635.6	668.7	773.8	329.6	397.7
Cost of sales	(347.0)	(364.6)	(404.5)	(166.4)	(255.1)
Gross profit	288.6	304.1	369.3	163.1	142.6
General and administrative expenses	(45.3)	(67.4)	(79.2)	(35.7)	(39.1)
Selling expenses	(4.1)	(19.4)	(29.1)	(11.8)	(12.7)
Other expenses, net	(6.2)	(5.8)	(0.9)	1.3	(0.9)
Results from operating activities	233.0	211.5	260.1	116.9	89.9
Finance income	7.1	9.3	49.0	8.2	12.0
Finance costs	(33.0)	(22.0)	(2.0)	(0.7)	(3.1)
Net finance costs	(25.9)	(12.6)	47.0	7.5	8.9
Share of profit of equity accounted investees (net of income tax)	0.1	0.0	0.0	0.0	0.0
Profit before income tax	207.1	198.9	307.1	124.5	98.8
Income tax expense	(45.1)	(44.6)	(53.9)	(28.2)	(21.3)
Profit for the period	162.0	154.3	253.1	96.3	77.5
Profit attributable to:					
Owners of the Company	155.4	152.3	249.5	95.3	76.6
Non controlling interest	6.6	1.9	3.7	1.0	0.9
Profit for the period	162.0	154.3	253.1	96.3	77.5

Source: audited consolidated IFRS accounts for 2009, 2010, 2011 and condensed consolidated IFRS accounts for 6M 2012



## **Balance sheet**

Mn USD	2009	2010	2011	30/06/2012
Assets				
Non-current assets				
PP&E	55.0	54.5	62.4	65.6
Other long-term investments	1.1	1.3	2.7	1.5
Trade and other receivables	26.7	26.7	17.1	14.4
Deferred tax assets	36.9	8.6	21.1	16.3
Other non-current assets	0.1	1.1	2.9	0.3
Total non-current assets	119.7	95.1	106.2	98.0
Current assets				
Inventories	883.5	841.6	995.2	1,054.6
Trade and other receivables	128.2	130.1	232.1	249.8
Short-term investments	0.9	11.2	41.2	92.4
Cash and cash equivalents	113.0	119.3	449.8	404.5
Other current assets	0.8	1.9	1.1	0.4
Total current assets	1,126.4	1,104.0	1,719.4	1,801.8
Total assets	1,246.1	1,199.1	1,825.6	1,899.8

Mn USD	2009	2010	2011	30/06/2012		
Equity and Liabilities						
Equity						
Share capital	64.6	64.0	465.2	456.0		
Retained earnings	176.1	333.2	549.8	609.7		
Total equity attributable to equity holders of the Company	240.6	397.3	1,015.0	1,065.7		
Non-controlling interest	25.6	15.1	11.6	13.3		
Total equity	266.2	412.3	1,026.6	1,079.0		
Non-current liabilities						
Long-term debt	85.1	219.9	262.6	227.5		
Long-term trade and other payables	12.6	8.6	1.5	0.9		
Provision	2.7	2.7	2.4	1.9		
Deferred tax liabilities	27.8	1.3	3.0	8.3		
Total non-current liabilities	128.2	232.4	269.5	238.5		
Current liabilities						
Loans and borrowings	108.2	46.7	60.6	102.8		
Trade and other payables	679.8	468.6	420.5	443.9		
Provisions	63.6	39.0	48.4	35.5		
Total current liabilities	851.6	554.4	529.5	582.3		
Total equity and liabilities	1,246.1	1,199.1	1,825.6	1,899.8		

Source: audited consolidated IFRS accounts for 2009, 2010, 2011 and condensed consolidated IFRS accounts for 6M 2012



## **Cashflow statement**

Mn USD	2009	2010	2011	1H 2011	1H 2012
Operating Activities					
Profit for the period	162.0	154.3	253.1	96.3	77.5
Adjustments for					
Depreciation and amoritasation	6.5	9.4	9.0	4.4	6.8
(Gain/loss on disposal of PP&E	(2.0)	(0.0)	(3.1)	(2.1)	(0.9)
Loss on disposal of subsidaries	0	0.2	0.0	0.0	0.0
Share of profit on equity accounted investees	(0.1)	0.0	0.0	0.0	0.0
Gain/(loss) on disposal of other investments	0.0	0.0	(0.8)	(0.8)	0.0
Finance cost, net	24.3	16.1	(48.5)	(7.4)	(7.8)
Impairment losses on loans given	2.4	0.0	0.0	0.0	0.0
Income tax expense	45.1	44.6	53.9	28.2	21.3
Cash from operating activities before changes in working capital	238.2	224.6	263.7	118.6	96.9
Change in inventories	81.6	50.0	(180.6)	(62.0)	(68.1)
Change in accounts receivable	(26.0)	(6.6)	(98.4)	(32.0)	(13.1)
Change in accounts payable	(196.2)	(219.2)	(27.8)	(15.3)	46.9
Change in provisions	13.2	(24.2)	12.5	(5.3)	(13.4)
Change in other currents assets	(0.5)	(1.1)	0.8	1.0	0.7
Income tax paid	(15.9)	(35.6)	(64.5)	(48.0)	(30.6)
Interest paid	(26.0)	(26.8)	(37.4)	(19.2)	(15.6)
Net cash provided by operating activities	68.6	(39.0)	(131.8)	(62.2)	3.7

Mn USD	2009	2010	2011	1H 2011	1H 2012
Investing Activities					
Proceeds from disposal of non-current assets	3.4	1.0	4.0	3.4	1.3
Interest received	6.3	3.1	4.8	2.4	8.2
Acquisition of PP&E	(7.0)	(10.8)	(24.7)	(6.7)	(9.7)
Loans given	(8.4)	(3.5)	(8.6)	(2.1)	(0.4)
Loans repaid	0.2	2.0	8.0	1.9	0.8
Acquisition of subsidiaries, net of cash acquired	0.5	0.3	0.0	0.0	0.0
Disposal of subsidiaries, net of cash disposed of	0.0	(1.2)	(0.6)	0.0	0.0
Acquisition of other investments	0.0	(9.1)	(34.9)	(17.3)	(54.9)
Net cash used in investing activities	(4.9)	(18.3)	(52.1)	(18.4)	(54.7)
Financing activities:					
Proceeds from IPO	0.0	0.0	458.9	472.2	0.0
Proceeds from issue of share capital	0.0	0.0	0.0	0.0	0.0
Acquisition of non-controlling interest	0.0	(3.2)	(0.1)	0.0	0.0
Proceeds from disposal of non-controlling interest	0.0	0.0	0.8	0.8	0.0
Proceeds from borrowings	272.2	355.3	216.2	79.8	90.6
Repayments from borrowings	(303.4)	(283.7)	(164.0)	(27.2)	(80.1)
Acquisition of own shares	0.0	0.0	(15.6)	0.0	(0.4)
Dividends paid	(1.0)	(1.3)	0.0	0.0	0.0
Net cash (used in) from financing activities	(32.1)	67.1	496.1	525.6	10.1
Net increase in cash and cash equivalents	31.6	9.9	312.2	445.0	(40.9)
Cash & cash equivalents at the end of the period	107.5	119.7	492.8	565.2	434.2

Source: audited consolidated IFRS accounts for 2009, 2010, 2011 and condensed consolidated IFRS accounts for 6M 2012



Etalon Group Limited
Ogier House
St Julian's Avenue
St Peter Port
Guernsey
GY1 1WA

Tel: +44 (0)20 8123 1328 Fax: +44 (0)20 8123 1328 Email: info@etalongroup.com

