

POLYUS GOLD GROWTH FOR VALUE: GREAT DISCOVERIES AND ON-GOING DELIVERY

DISCLAIMER

- The information contained herein has been prepared using information available to Polyus Group at the time of preparation of the presentation. External or other factors may have impacted on the business of Polyus Group and the content of this presentation, since its preparation. In addition all relevant information about Polyus Group may not be included in this presentation. No representation or warranty, expressed or implied, is made as to the accuracy, completeness or reliability of the information.
- Any forward looking information herein has been prepared on the basis of a number of assumptions which may prove to be incorrect. Forward looking statements, by the nature, involve risk and uncertainty and Polyus Group cautions that actual results may differ materially from those expressed or implied in such statements.
- Nothing herein should be construed as either an offer to sell or a solicitation of an offer to buy or sell securities in any jurisdiction.



POLYUS GOLD: OVERVIEW

- Russia's largest gold miner 23% market share by production output, 25 year track record in the Russian gold mining
- A public company with a free float of approx. 49%, listed and traded in Russia (RTS & MICEX), UK (LSE Main Board) and the U.S. (OTC).
- Market cap as of end-February'07 over US\$9.5 billion, 6th largest globally
- Outstanding mineral resources base:
 - 96 m oz of Russian balance reserves (B+C1+C2)
 - 50.8 m oz of Proved & Probable reserves (JORC)
- Production'06: 1.2 million ounces
- Estimated financials'06:
 - revenues of US\$739 million
 - EBITDA over US\$300 million
 - operating profit over US\$200 million



THE LARGEST EXPLORATION PORTFOLIO IN RUSSIA

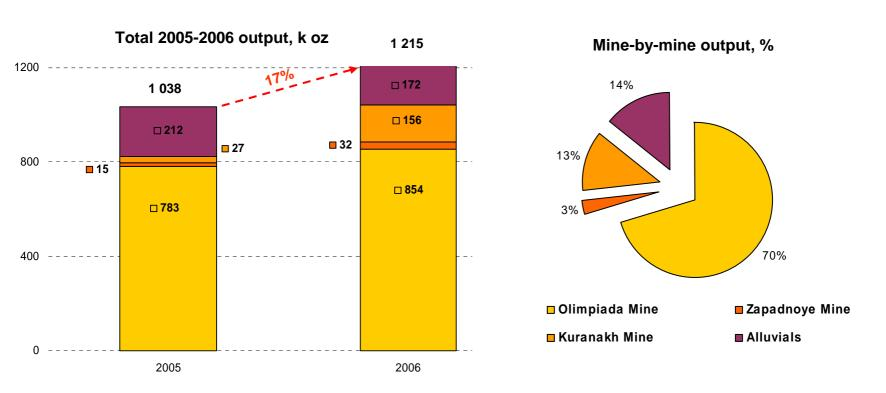
Exploration programme 2007-2010:

- 20+ greenfield/ brownfield projects in 5 leading gold mining regions of Russia
- Diamond drilling of over 1 200 km
- Ultimate target: up to 119.1 moz* of reserves (Russian C1+C2), 39 moz of resources (Russian P1)





2006 PRODUCTION UPDATE: MEETING THE TARGETS

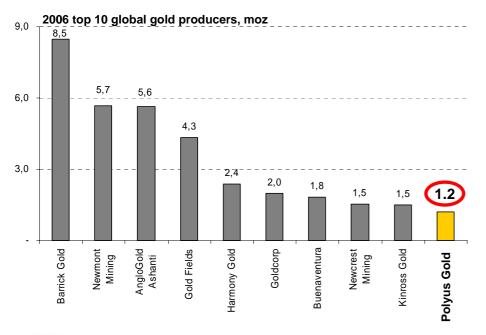


17% year-on-year increase of production coming from Kuranakh mine acquisition and 9% organic growth at Olimpiada

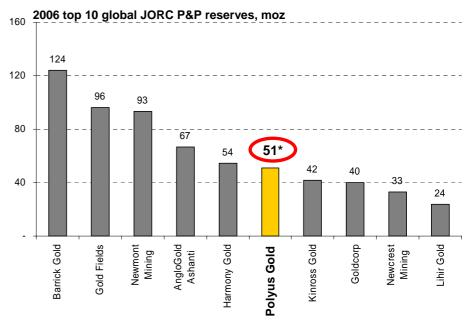


2006 PRODUCTION UPDATE: MEETING THE TARGETS





6th largest reserves



- 1215 k oz of Au produced in 2006 emerging as TOP-10 global producer
- 4x increase of the audited P&P reserves for the last two consecutive years with 50.8 million oz by the end of 2006.
- 2006 estimated TCC in the range of US\$260-270 per oz



2007 MILESTONES

Projects Development

Production Development

Corporate Development

Submit exploration results at Chertovo Koryto and Titimukhta to the State Committee

Launch of Mill-3 at Olimpiada

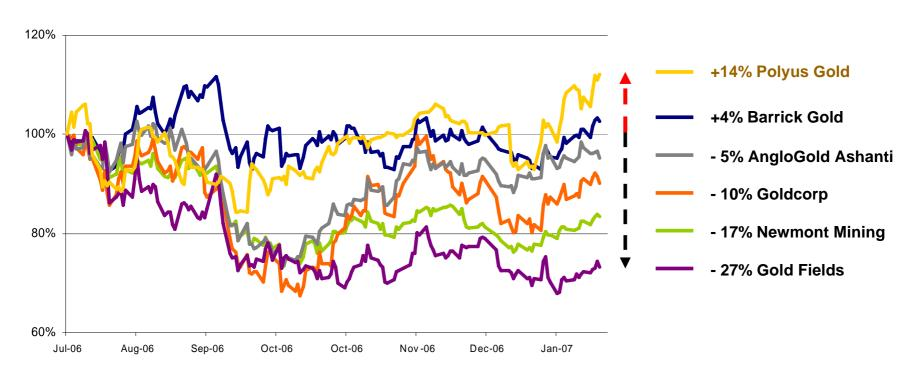
Implementation of the comprehensive cost cutting programme

Pre-Feasibility Study for Natalka

Scoping Study for Kuranakh expansion Structuring exploration business

Scoping Study for Nezhdaninskoye

2006-2007 SHARE PERFORMANCE



Polyus Gold shares (PLZL, OPYGY) overperformed in July 2006 – February 2007, providing a 14% growth since ADR programme had been launched.



CASE STUDY: NATALKA GREAT DISCOVERY See flash presentation.

OJSC POLYUS GOLD

15/1, TVERSKOI BOULEVARD

MOSCOW, RUSSIAN FEDERATION

TEL/FAX: +7 495 641 33 77

INFO@POLYUSGOLD.COM

WWW.POLYUSGOLD.COM

Shares Outstanding 173 million

Market Cap US\$ 9.5 billion (as of end of February 2007)

PLZL: RTS & MICEX (local shares)

PLZL: LSE, Main Market (ADRs)

OPYGY: OTC (ADRs)