



CHELYABINSK ZINC PLANT

The Alfa-Bank Summit in the Alps Gstaad, Switzerland March 8-11, 2007

CHELYABINSK ZINC

CZP is the largest producer of zinc and zinc alloys in Russia, both by production volume and sales revenues, and has some of the most technologically advanced production facilities in the global zinc industry



Company overview:

Country: Russia

Sector: Non-Ferrous Industry

Key contact:

Chairman: Sergei Moiseyev

IR: Tatyana Krasnousova

Charter Capital Structure:

Charter capital: 5,419,541 RUR

Common Shares Outstanding: 5,419,541⁽¹⁾

Ticker: CHZN

GDR:ORD ratio: 10:1

Stock: LSE, RTS

(1) 1,273,592 Shares are traded in the form of GDRs



Table of Contents

Zinc Market Update

Operations Overview

Financial Review

Strategy





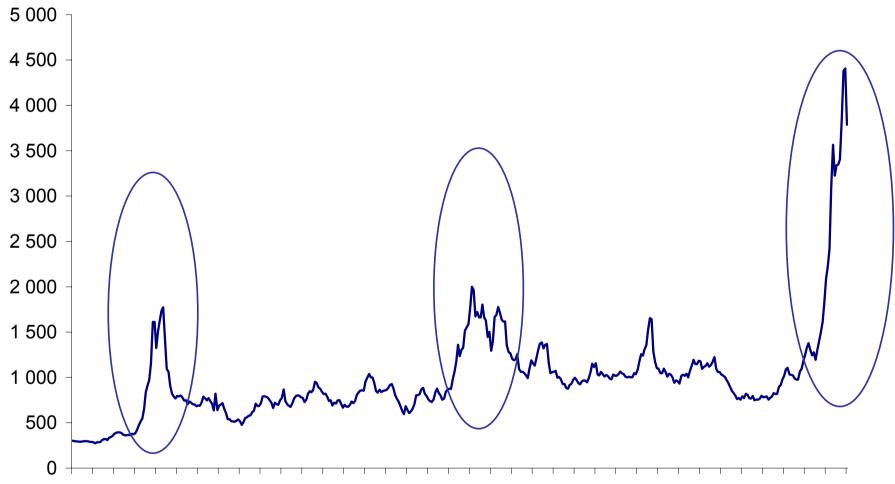


Zinc Market Update and Outlook

2006 Zinc Market Overview

- Zinc price hit new highs on 23 November 2006 (US\$4,619), more than double analysts' expectations at the start of the year
- LME zinc inventories hit new lows and reached 84.8kt on December 1st, equivalent to just 3 stock days
- Growth has been driven mainly by the extraordinary development in China
- Majority of increased demand has come from zinc-coated steel production
- Increasing interest from funds helped drive base metal prices

Zinc Price Environment



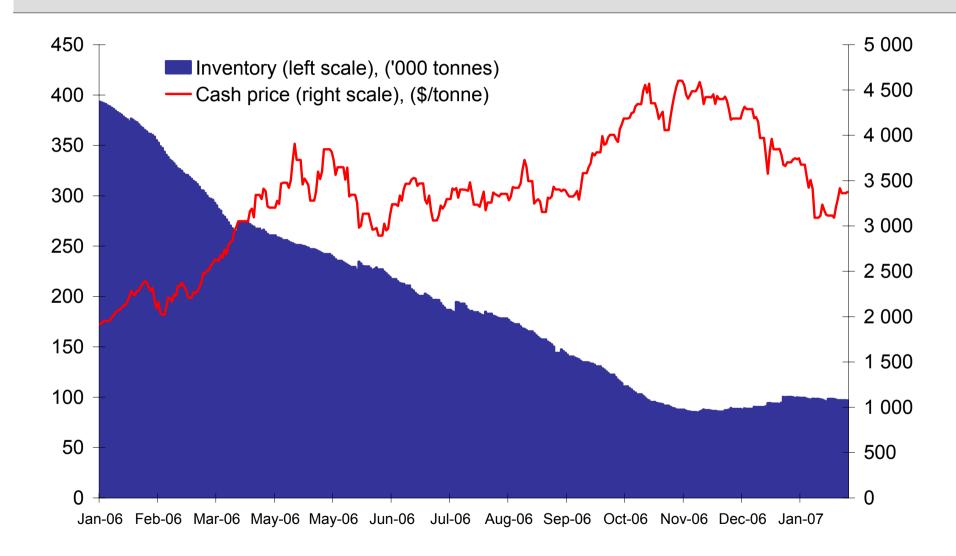
Jan-70 Jan-73 Jan-76 Jan-79 Jan-82 Jan-85 Jan-88 Jan-91 Jan-94 Jan-97 Jan-00 Jan-03 Jan-06

Source: LME, Brook Hunt.

Note: Average cash LME price. Historical prices without adjustment for inflation

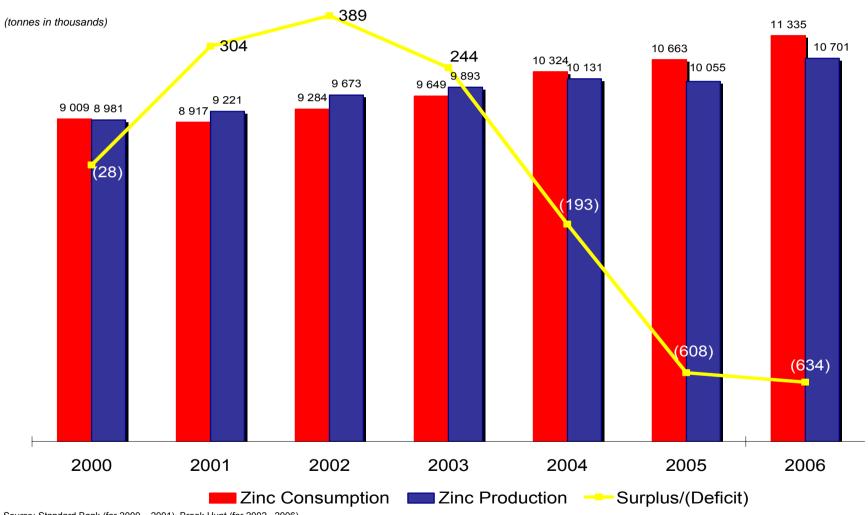


Zinc Price and Inventory





Global Zinc Market Overview

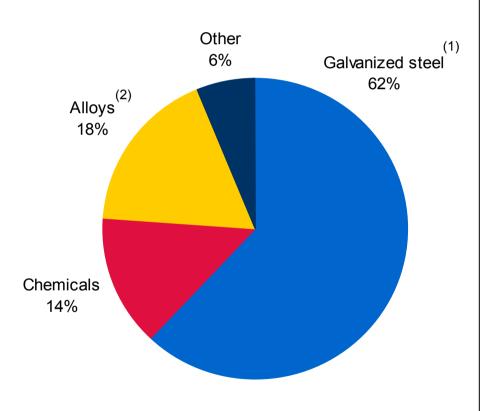


Source: Standard Bank (for 2000 – 2001), Brook Hunt (for 2002 –2006) Note: Brook Hunt 12m 2006 data is based on estimate



Russian Zinc Market Overview

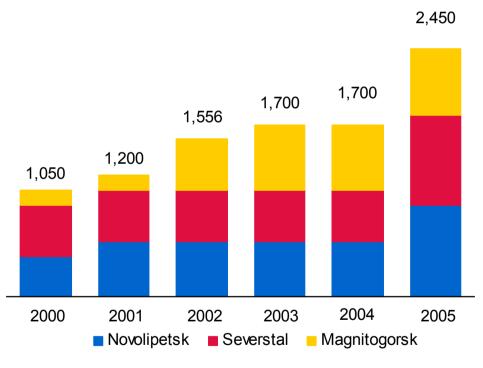
Russian Zinc Market Structure



- (1) Includes 10% of galvanized steel produced using dipping method
- (2) Includes Brass

Growth in Galvanizing Steel Capacity

('000 tonnes)



Source: www.metalinfo.ru



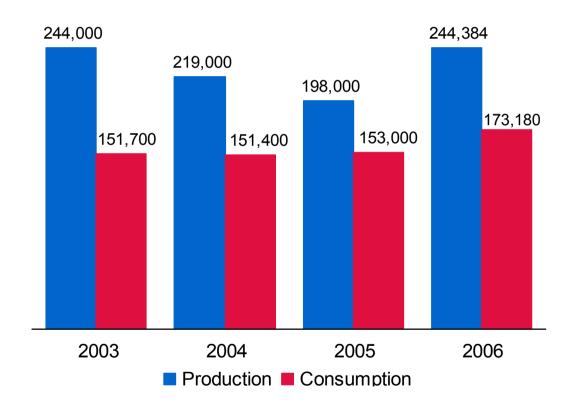
Russian Zinc Market Overview

Russian zinc sector accounted for 9% and 2% of the European and global zinc production in 2006, respectively (Source: Brook Hunt)

Russian zinc production recovered since the decline in early 1990s due to increased demand from the steel producers and the construction sector

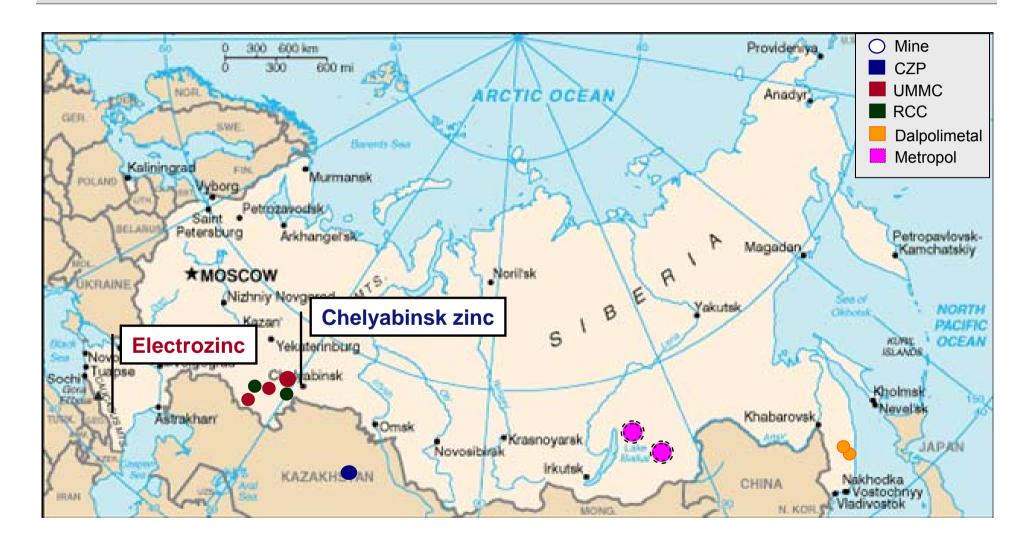
Zinc Production and Zinc Consumption

(in tonnes)





Russian Zinc Market Overview





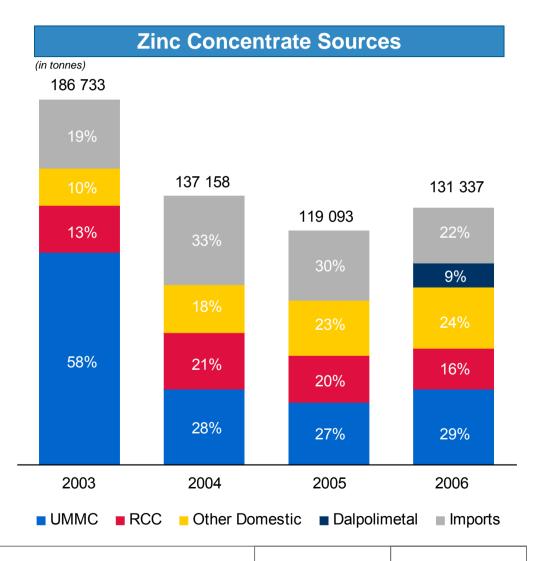




Operations Overview

Zinc Concentrate Supply

- In 2006, domestic concentrate represented 78% of CZP's requirements
- In 2006, CZP paid on average c. 60% of LME price for zinc concentrate
- Shift to long-term contracts with core domestic suppliers – UMMC, RCC and Dalpolimetal





Zinc Operational Overview

CZP is focused on its core domestic market:

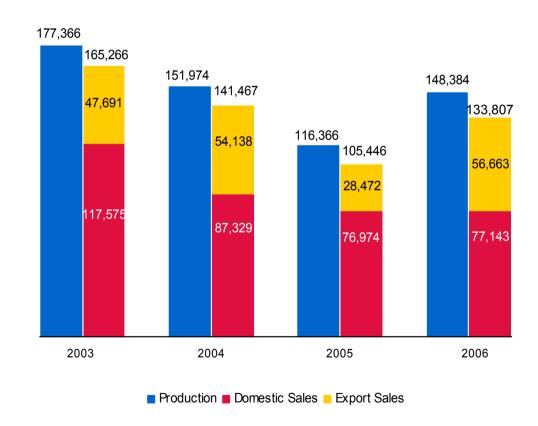
 In 2006, Russia accounted for 56% of zinc sales by volume and for approximately 50% of total sales revenues

CZP enjoys long standing relationship with its largest customers

 Three largest domestic customers represented c. 50% of total sales by volume

Zinc Production and Sales

(in tonnes)

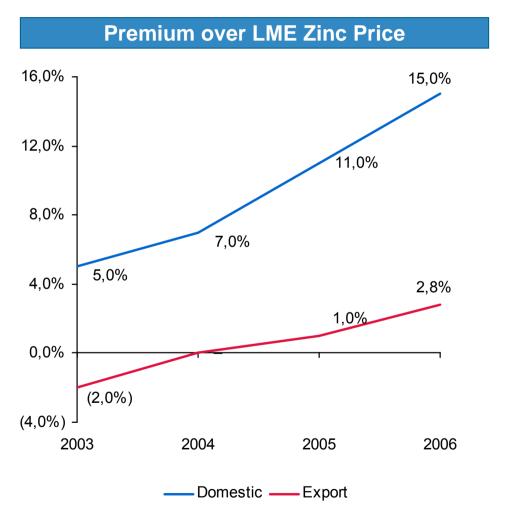




Zinc Sales: Substantial Premium over LME Price

Since registration with LME, CZP has gradually increased the premium over LME zinc price

- Premium over LME price was increased to 15% in 2006 from 11% in 2005
- CZP introduced a premium over LME price for its export sales





Akzhal Mine at a Glance

The Akzhal lead zinc deposit is of sedimentary, stratiform type, similar to others found in Australia, Canada, Ireland and South Africa

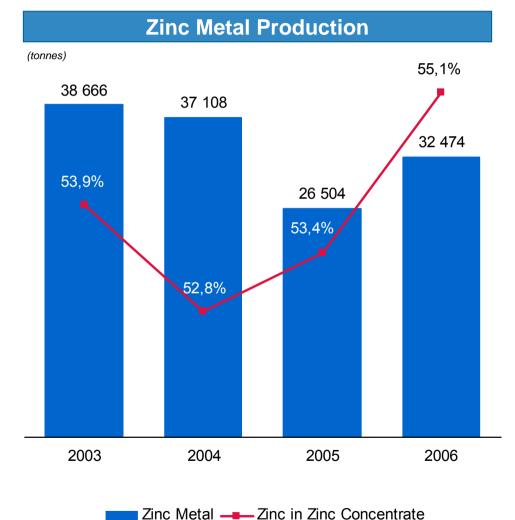




Akzhal Mine - Zinc Concentrate Production

Akzhal mine reserves:

- 13.6 million tonnes of probable ore reserves (Source: SRK reserve report)
- Zinc content of 3.2% and zinc in ore of 439,000 tonnes
- Lead content of 0.4% and lead in ore of 54,000 tonnes



The Mineral Resource and Ore Reserve Statement of Nova Zinc were classified by UK-based SRK Consulting in accordance with the JORC Code as at 1 January 2006



Amursky Deposit at a Glance

On 12 January 2007 The Russian Federal Agency for Subsoil Use (Rosnedra) and CZP signed a 25-year licence agreement for the exploration and extraction of zinc ores in the Amurskoye Deposit located in Bredinsky district, Chelyabinsk region.

According to recent exploration studies, probable reserves at the Amursky deposit are evaluated at 1 million tonnes of zinc. The zinc content in the ore is up to 2.64%.







Financial Review

Income Statement Highlights

(RUB in millions)		Standalon	е	Consolidated	
	2003	2004	2005	1H 2006	9M 2006
Sales	4,101	3,972	4,791	6,073	10,464
Gross Profit	692	607	747	2,160	4,008
Margin, %	17%	15%	16%	36%	38%
EBITDA	707	623	658	2,169	3,505
Margin, %	17%	16%	14%	36%	33%
Net Income	205	148	147	1,313	2,163
Margin, %	5%	4%	3%	22%	21%

Note: EBITDA and Net Income for 2004 are adjusted for an extraordinary item in the amount of RUB 209.3 mln that represented property insurance

Source: CZP's audited IFRS financial statements for the years ended 31 December 2003, 31 December 2004 and 31 December 2005 CZP's IFRS consolidated financial statements for the six months ended 30 June 2006 Unaudited IFRS consolidated financial statements for the nine months ended 30 September 2006



Balance Sheet and Cash Flow Highlights

RUB in millions)	Standalone			Consolidated	
	2003	2004	2005	1H 2006	9M 2006
Balance Sheet					
Total Assets	5,380	5,030	5,674	11,961	12,595
Total Debt	642	447	270	3,687	3,559
Net Debt	549	259	138	3,374	2,833
Shareholder's Equity	4,273	4,211	4,358	5,885	6,412
Cash Flow Statement					
Net cash from operating activities	309	561	65	757	1,661
Net cash from/(used in) investing activities	(346)	(306)	64	(4,007)	(4,289)
Net cash from/(used in) financing activities	27	(155)	(188)	3,436	3,268

Source: CZP's audited IFRS financial statements for the years ended 31 December 2003, 31 December 2004 and 31 December 2005 CZP's IFRS consolidated financial statements for the six months ended 30 June 2006 Unaudited IFRS consolidated financial statements for the nine months ended 30 September 2006



CZP Capex Programme and Strategy

CZP has developed a comprehensive capex programme aimed at modernisation of the entire production process

1999-2002 Rbls 2.5 billion invested to commission the new electrolysis shop, install two Larox filters and upgrade sulphuric acid production capacity


2006-2009 expansion capex aimed at de-bottlenecking and increasing zinc production: Construction of Waelz Kiln #5, Sulphuric Acid Unit #4, Electrolysis, roasting and leaching shops. Total expansion capex of Rbls 1,8 billion



CZP Capex Programme and Strategy







Strategy

CZP Tomorrow – Delivering Further Value

CZP's future development is focused on:

Continued Focus on Capturing Margin

- De-bottlenecking to deliver increased yields and profitability
- Develop mining business
- Substantial premium to LME zinc price on domestic sales
- Ongoing rationalisation of cost base

Capitalise on Natural Location Advantages

- Proximity to zinc concentrate suppliers and zinc customers
- Growing domestic zinc market
 - Galvanising
 - Construction boom



Disclaimer

This presentation includes forward-looking statements. CZP's actual results may differ materially from those made in or suggested by the forward-looking statements contained in this presentation. By their nature, forwarding-looking statements involve risks and uncertainties because they relate to events and depend on circumstances that may or may not occur in the future. Forward-looking statements are not guarantees of future performance. Even if the actual results are consistent with the forward-looking statements contained in this announcement, those results may not be indicative of results or developments in future periods. CZP does not undertake any obligation to update any forward-looking statements to reflect events that occur or circumstances that arise after the date of this presentation.

This presentation does not constitute or form part of any advertisement of securities, any offer or invitation to sell or issue or any solicitation of any offer to purchase or subscribe for, any shares in Chelyabinsk Zinc Plant, nor shall it or any part of it nor the fact of its presentation or distribution form the basis of, or be relied on in connection with, any contract or investment decision